

WWW.SUNWAY REIT.com

Sunway REIT Corporate Presentation For JP Morgan Asia Pacific Real Estate Conference 2012

27 March 2012



DISCLAIMER

WWW. SUNWAY REIT, com

This presentation may contain forward-looking statements that involve risks and uncertainties. Actual future performance, outcomes and results may differ materially from those expressed or implied in forward-looking statements as a result of a number of risks, uncertainties and assumptions. Such as (without limitation) general industry and economic conditions. interest rate trends, cost of capital availability, availability of real estate properties, competition from other companies and venues for the sale/distribution of goods and services, shifts in customer demands, customers and partners, changes in operating expenses, including employee wages, benefits and training, governmental and public policy changes and the continued availability of financing in the amounts and the terms necessary to support future business. You are cautioned not to place undue reliance on these forward-looking statements, which are based on current view of management on future events. Please also note that past performances do not necessary reflect similar future trend.



Table of Contents

WWW. SUNWAY REIT. com

- 1. Background
- 2. Financial Highlights
- 3. Growth Driver 1: Organic Growth
- 4. Growth Driver 2: Acquisition Growth
- 5. Growth Driver 3: Asset Turnaround
- 6. Capital Management
- 7. The Largest REIT in Malaysia
- 8. Conclusion

Appendices



Driving values through sublinable

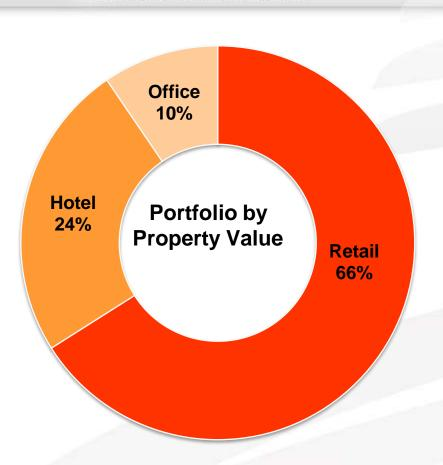
WWW. SUNWAY REIT. com

1. Background



Largest REIT in Malaysia

WWW. SUNWAY REIT. com



Property Value

RM 4.4 billion^

Gross Floor Area

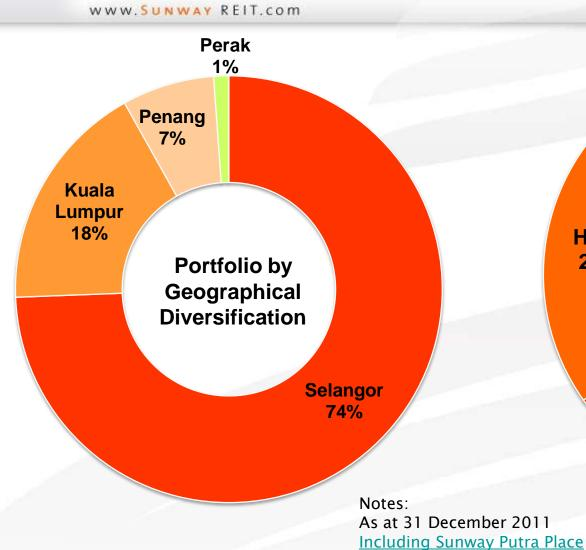
10,621,086 sq. ft^

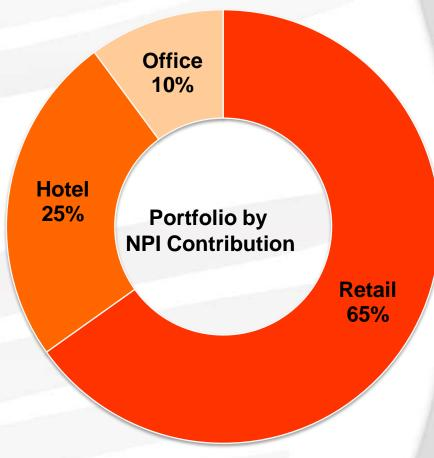
Market Capitalisation

RM 3.4 billion*



Largest REIT in Malaysia

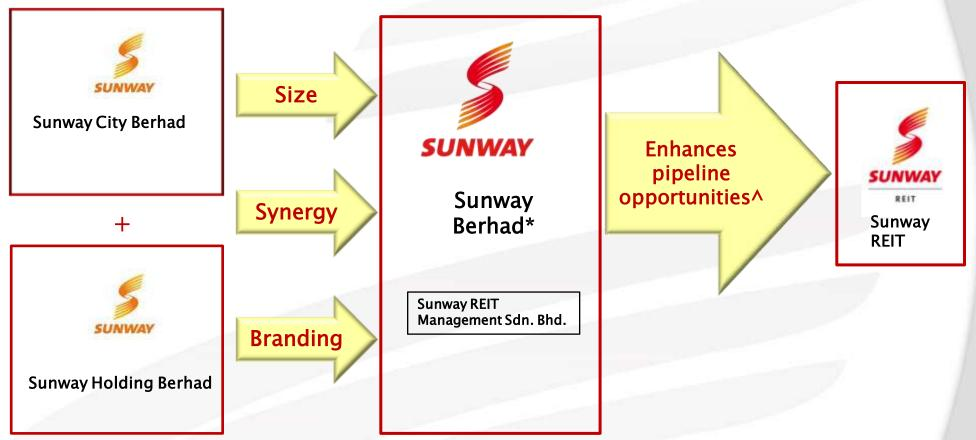






Sponsor

-Bigger, Better, Stronger



^{*} Sunway Berhad was listed on the Main Board of Bursa Malaysia on 23 August 2011

[^] Right of First Refusal



Retail

Hotel

Office

Portfolio Overview -11 assets worth RM4.4 billion

WWW. SUNWAY REIT, com

Source: Sunway REIT management, Knight Frank (June 2011) and

Putra Place was valued by Knight Frank on 16 March 2011.



(1) Includes convention centre of 143,467 sq. ft. of NLA. (2) Includes convention centre of 32,292 sq. ft. of NLA



Key Milestones

WWW. SUNWAY REIT. com



Listing on Main Market of Bursa Malaysia 8 July 2010



Inaugural Acquisition 19 April 2011



Constitution

of the Deed

20 May 2010



20 December
2010
Inclusion in the
FTSE-Bursa
Malaysia Mid 70
Index
(The only REIT
included in the
Index)¹

¹ Sunway REIT was subsequently removed from the Index due to change in computation methodology



Awards and Accolades

WWW. SUNWAY REIT. com







2010 Deal of the Year Best IPO - Notable Mention, awarded by The Edge Malaysia



Polled as top 3 nominations for Best Investor Relations for an IPO in 2010, survey carried out by Thomson Reuters Extel organised by Malaysian Investor Relations Association



Best REIT Deal of the Year 2010 in Southeast Asia, recognised by Alpha Southeast Asia



Driving values through sufficient

WWW. SUNWAY REIT. com

2. Financial Highlights



Report Card

- Net Income (Realised) soared 13.6% in 2Q FY2012

(RM mil)	2Q2012	2Q2011	Variance (%)	YTD FY2012	YTD FY2011	Variance (%)
Revenue	110.7	85.3	+29.8	205.8	157.8	+30.4
Net Property income	78.7	62.8	+25.3	149.0	118.0	+43.0
Realised Net Income:						
-Initial 8 IPO assets - Putra Place	2.6	44.7 -	+7.8	94.2 0.7	83.1	13.4
Realised Net Income	50.7	44.7	+13.6	95.0	83.1	+14.3
Distribution per unit (cents)	1.99	1.75	+13.7	3.74	3.26	+14.7
Distribution Yield (%) - annualised	5.7 ¹	6.0 ²				

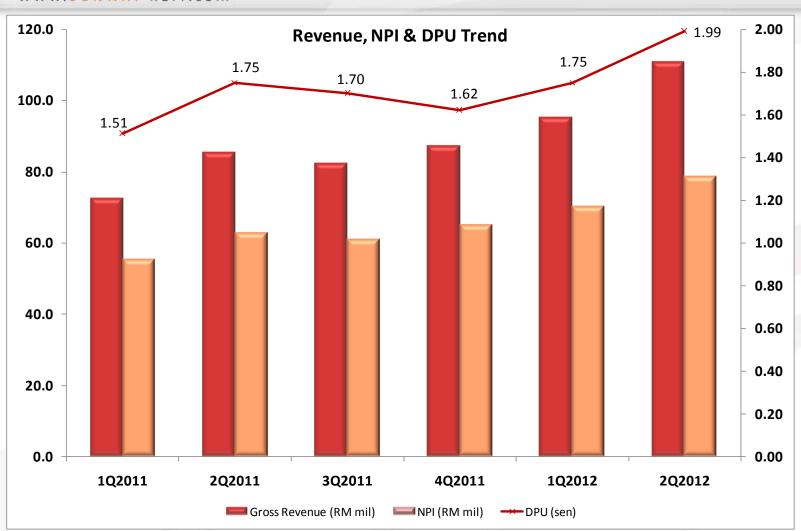
¹ Based on consensus DPU estimates of 7.2sen and closing price as at 29 February 2012 of RM1.26.

² Actual FY 2011 Distribution yield for FY ended June 2011.



Earnings Trend

- Riding on Sustainable Uptrend





Key Statistics and Ratio

Highlights	2QFY2012
No. of Units in circulation ¹	2,691,761,600
Unit Price (as at 29 Feb 2012) (RM)	1.26
Net Asset Value (NAV) per unit (RM) ²	1.013
Premium to NAV	25.0%
Earnings Per Unit (EPU) (sen) ³	7.06
Distribution Per Unit (DPU) (sen) ⁴	7.20
Annualised Distribution Yield (based on market price as at 29.2.2012)	5.7%
Management Expense Ratio	0.96%
FY 2012 YTD Total Return	21.8%
Gearing	35.5%
Portfolio Blended Cap Rate (as at 30 June 2011)	6.41%

¹ As at 30 September 2011

² NAV after income distribution as at 31 December 2011

³ Annualised EPU based on YTD 2Q FY 2012 EPU ending 31 December 2011

⁴ Consensus DPU for FY2012



Driving values through suffineble

WWW. SUNWAY REIT. com

3. Growth Driver 1: Organic Growth



Organic Growth

- Target NPI CAGR Growth of at least 5% over the next 3 years

WWW.SUNWAY REIT.com

Vibrant and Growing Township

- Captive market with large population catchment and high commercial activities
- Tourism activities
- Projected <u>9.9%</u> visitation growth over 3 years
- Benefits from ongoing projects by Sponsor

Planned / Ongoing

- o The Pinnacle
- Sunway Pyramid Phase 3

Asset Management Initiatives (AMIs)

- Rental reversion
- Optimization of tenancy mix
- Operational efficiency enhancement

Track record

- Portfolio Rental reversion locked in at 14.4% in FY2011.
- Achieved <u>15.8%</u> portfolio rental reversion for YTD 2Q 2012

Planned / Ongoing

- 150,000sf of concessionary rental
- 54,000sf of rental optimization potential from OB3

Asset Enhancement Initiatives (AEIs)

- Increase in NLA
- Reconfiguration of space
- Refurbishment

Track record

- Additional 23,366¹ sq.ft.
 NLA created in Sunway
 Pyramid Shopping Mall
- Refurbishment of Sunway
 Tower (ROI: 45.1%)

Planned / Ongoing

 RM100m planned capex over a period of 3 years

Source: Sunway REIT

¹ Information from July 2010 – 31 December 2011



The Power of SIRC

- One of its Kind Township Assets

WWW. SUNWAY REIT. com

Retail Mall*





Menara Sunway



Sunway Pyramid

The only IR city in Malaysia with 6 key components (Plan, Build, Own, Manage)

Residential



BayRocks @ Sunway South Quay

Education



Sunway University



Monash University Sunway Campus



Healthcare



Sunway Lagoon

Theme Park

Hospitality*

Sunway Resort Hotel & Spa



The Pinnacle

-The only Grade A office in Bandar Sunway with more than 5,000 office population

WWW. SUNWAY REIT, com



Artist's impression of The Pinnacle as at 28 July 2011

Source: Sunway Berhad

Construction progress photo taken at actual site on 17 Feb 2012.



- 1. Expect new 5,000 office population
- 2. NLA: Approx 560,000 sq. ft.
- 3. Floor plates: 23,000 sq. ft.
- 4. Expected date of completion: 2H2013
- 5. Car parks: 1,000



Sunway Pyramid Phase 3

- Creating frontage to OB3 and additional footfall to Sunway Pyramid

WWW. SUNWAY REIT. com



Sunway Pyramid 3		
Retail NLA (sq. ft)	62,000	
No. of rooms	435	
Car Parks	760	
Expected Completion Date	Mid- 2014	

Oasis Boulevard 3		
NLA (sq. ft)	53,728	
Current ARR (RM psf)	6.40	
Target ARR (RM psf)	8.40	
% growth in rental (%)	32%	
Additional rental (RM p.a)	≈ 1,300,000	

Source: Sunway Berhad



YTD 2Q FY 2012 Rental Reversion

- Strong Rental Reversion

Properties	No. of renewed tenancies	NLA renewed sq.ft.	NLA due for renewal in FYE 2012	% NLA renewed	Total increase in 3 years
Sunway Pyramid	143	266,465	313,168	85.1%	17.1%
Sunway Carnival	23	52,041	69,230	75.2%	6.4%
Menara Sunway	9	30,354	83,035	36.6%	5.5%
Sunway Tower	2	4,945	240,282	2.1%	6.3%
Sunway Putra Tower	1	1,650	62,109	2.7%	8.6%
Total Portfolio	178	355,455	767,824	46.3%	15.8%

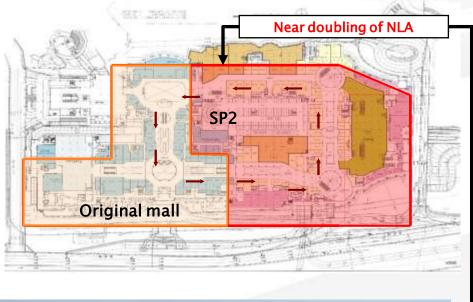




Asset Enhancement Initiatives (AEIs) -Completed AEIs

WWW. SUNWAY REIT. com

Sunway Pyramid Extension





Year	NLA (sq. ft.)	Occupancy (%)	Average Net Rental Rate (RM psf/month)	
2006	886,000	98	6.18	5.5
2008	1,656,000	97	7.58	12.5
			Incremental	7.0
			Annual	
			Incremental	84.0
			Expansion cost	540.00
				1
			ROI (%)	15.5



Asset Enhancement Initiatives (AEIs) -Completed AEIs

WWW. SUNWAY REIT. com

Refurbishment of Sunway Tower

Before refurbishment











Year	NLA (sq. ft.)	Occupancy (%)	Average Net Rental Rate (RM psf/month)	
2008	268,412	70	4.05	0.76
2010	268,412	94	5.40	1.36
			Incremental	0.6
			Annual	
			Incremental	7.2
			Expansion cost	16.0
			ROI (%)	45.0



Asset Enhancement Initiatives (AEIs) -Completed AEIs

WWW. SUNWAY REIT. com

Refurbishment of Fuzion (Coffee House)





Description	Value Creation
Investment	RM 12.0 million
Additional NLA	N.A
ROI Achieved	6.0%



- Completed AEIs

WWW. SUNWAY REIT. com

Canopy Walk Extension Phase 3

PHASE 3A (BEFORE)



Description	Value Creation
Investment	RM 4.0 million
Additional NLA	1,294 sq. ft.
Expected ROI	20.7%
Duration	3 months (Oct – Dec 2011)

PHASE 3A (AFTER)



23

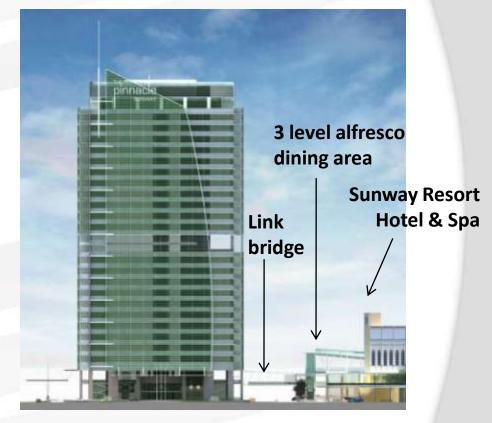


- Ongoing AEIs

WWW.SUNWAY REIT.com

Proposed Link Bridges and Alfresco Dining





Artist impression of link bridge from The Pinnacle to alfresco dining as at 28 July 2011.

Source: Sunway Berhad



- Ongoing AEIs

WWW. SUNWAY REIT. com

Proposed Link Bridges and Alfresco Dining



Artist impression of link bridge from The Pinnacle to alfresco dining as at 28 July 2011.

Expected Investment (RM)		61,552,000
Expected NLA created (sq. ft.) from		1
alfresco dining	34,815	\.
Expected net rental rate (RM)	7.00	1
Expected monthly rental income (RM)	243,705	
Expected yearly rental income from		
alfresco dining (RM)		2,924,460
NLA (sq. ft.)	1,056,192	
Assume 1.5% monthly rental increase		
due to additional footfall (RM)	0.21	
Expected yearly incremental rental		- 1
increase (RM)		2,633,087
Total additional income per annum		/
(RM)		5,557,547
Expected ROI (%)		9.03



- Ongoing AEIs

WWW. SUNWAY REIT. com

Sunway Hotel Seberang Jaya Refurbishment



Artist impression as at December 2011



Description	Value Creation	
Investment	RM 12.1 million	
Additional NLA	n.a	
Expected ROI	11.6%	
Duration	11 months (Dec 2011-Oct 2012)	



- Ongoing capex of RM100m over a period of 3 years

WWW. SUNWAY REIT. com

Time

FY2011 (Completed)

FY2012

FY2013

FY 2014

SRH: Fuzion
Investment: RM12.0 mil
ROI Achieved: 6.0%

SP: Canopy Walk 3
Investment: RM4.0mil
Est ROI: 20.7%

Investment: RM4.5mil Est ROI: 12.5%

MSW Extension

SRH: Poolside Investment: RM1.8 mil

ROI Achieved: 14.1%

SP: Chillers Retrofits
Investment: RM18.6 mil
Est ROI: 16.8%

SP: Canopy Walk 1
Investment: RM0.4 mil

ROI Achieved: 37.9%

SHSJ: Refurbishment Investment: RM12.1 mil Est ROI: 11.6%

SP: Canopy Walk 2
Investment: RM0.4 mil
ROI Achieved: 46.9%

Link Bridge & Alfresco Investment: RM61.5 mil

Est ROI: 9.0%

Refurbishment of Sunway Putra Mall Investment: RM200.0mil

Est ROI: 12.5% - 15.0%

Legend:

SRH - Sunway Hotel Resort & Spa SHSJ - Sunway Hotel Seberang Jaya

SP - Sunway Pyramid MSW - Menara Sunway



WWW. SUNWAY REIT. com

4. Growth Driver 2: Acquisition Growth



Investment Strategy

- For Sustainable Growth

WWW. SUNWAY REIT, com

Investment Strategy¹

Retail and mixed used assets

High growth cities and townships in Malaysia²

Large ticket size

Compatibility and synergistic to assets portfolio

Foundation of Sustainability in Growth

¹ Investment decisions will be based on a combination of the above

² Greater Kuala Lumpur (Selangor and Kuala Lumpur), Penang, Johor, Sabah; however not restricted to only these states



Active Acquisition Strategy

- Driving Sustainable Growth

WWW. SUNWAY REIT. com

July 2010

IPO

Property Appraised Value: RM 3.7bn

March 2011

Acquisition of Sunway Putra Place (3rd part acquisition)

Property Appraised Value: RM 4.3bn

5-7 years from IPO

Pipeline assets and 3rd party asset acquisitions

Property Appraised Value: RM 7bn



Strong Pipeline Assets

- Completed Assets

WWW. SUNWAY REIT. com





Sunway University Monash University, Sunway Campus Educational institutions with more than 1,467,000 sq. ft. of combined GFA



Sunway Giza Shopping Mall NLA of approximately 98,000 sq. ft.



Sunway Medical Centre GFA of 755,940 sq. ft.

Source: Sunway Berhad



Strong Pipeline Assets-Under construction assets

WWW. SUNWAY REIT. com



The Pinnacle: Artist impression. Only Grade A office building in Bandar Sunway with approximately 560,000 sq. ft. of NLA



Sunway Pyramid 3: Artist impression. Retail Mall with NLA of 62,000 sq.ft. and 435 rooms 4-Star Hotel with more than 760 car parks.



Sunway Velocity: Artist impression. Shopping Mall with NLA of more than 800,000 sq. ft. and more than 2,000 car parks

Total Pipeline Assets	Size (sq. ft.)
NLA of retail assets	962,000
NLA of office assets	560,000
GFA from other assets	2,200,000

Source: Sunway Berhad



Driving values through suffineble

WWW.SUNWAY REIT.com

5. Growth Driver 3: Asset Turnaround



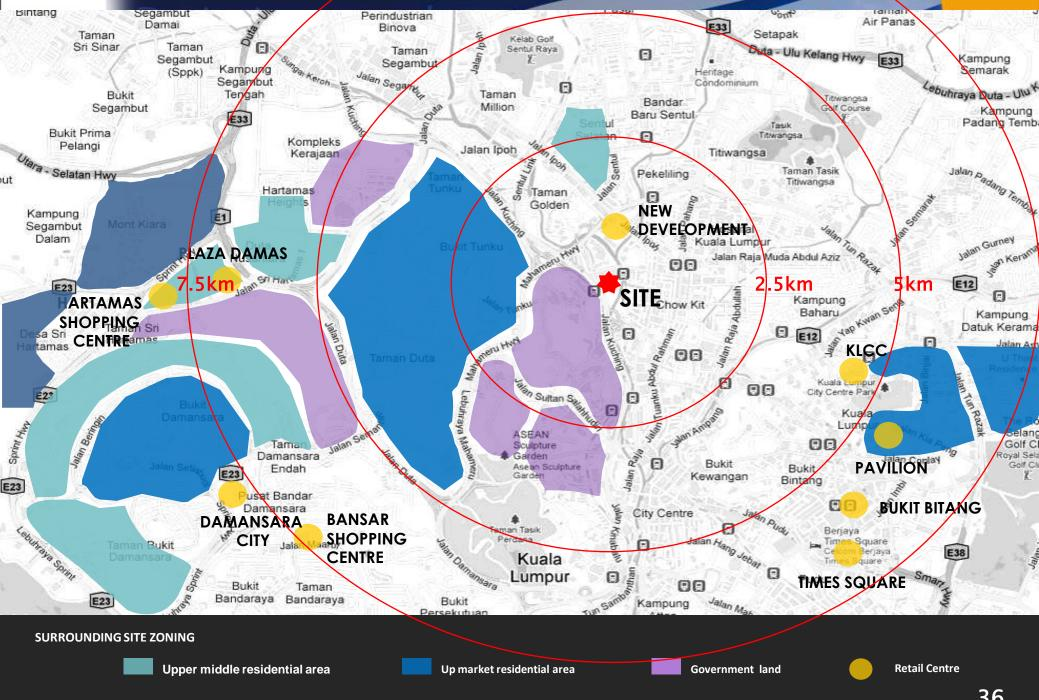
Putra Place, Kuala Lumpur -A Gem in the Making





TRANSPORT CONNECTIONS

- Good proximity to KTM and LRT stations
- Located near major highway junction
- Adjacent to good public transport links





An Opportunistic Acquisition

WWW. SUNWAY REIT. com

Asset	NLA	No of room	Initial cost	Related acquisition expenses	Total acquisition cost	cost psf / room
	(sq.ft.)		(MYR mil)	(MYR mil)	(MYR mil)	(MYR)
Sunway Putra Mall	505,448	n.a	219.50	3.47	222.96	434
Sunway Putra Tower	317,051	n.a	80.30	1.27	81.57	253
Sunway Putra Hotel	n.a	631	214.14	3.38	217.53	339,372
Total			513.95	8.12	522.06	

Cap Rate (Normalised): 7.4%

Source: Sunway REIT

¹ Based on acquisition cost of <u>RM513.95 million</u>



Market Positioning

- To position as urban-chic mall

WWW. SUNWAY REIT, com

Mall Positioning

- Lifestyle urban-chic mall
- Caters to mid to mid-upper level income shoppers

Shoppers' Profile

- Working crowd (CBD area)
- Family (neighbourhood catchment (eg. Kenny Hills, Bangsar, Damansara Heights, Taman Duta, Jalan Ipoh)
- Tourists (surrounding 4-5 star hotels)

Brand Spectrum

- Fashion (High commercial, Bridge Brands)
- Entertainment & Leisure (lifestyle, International-feel & quality, youthful, family oriented, cinema)
- F&B (Latest Lifestyle Trend)





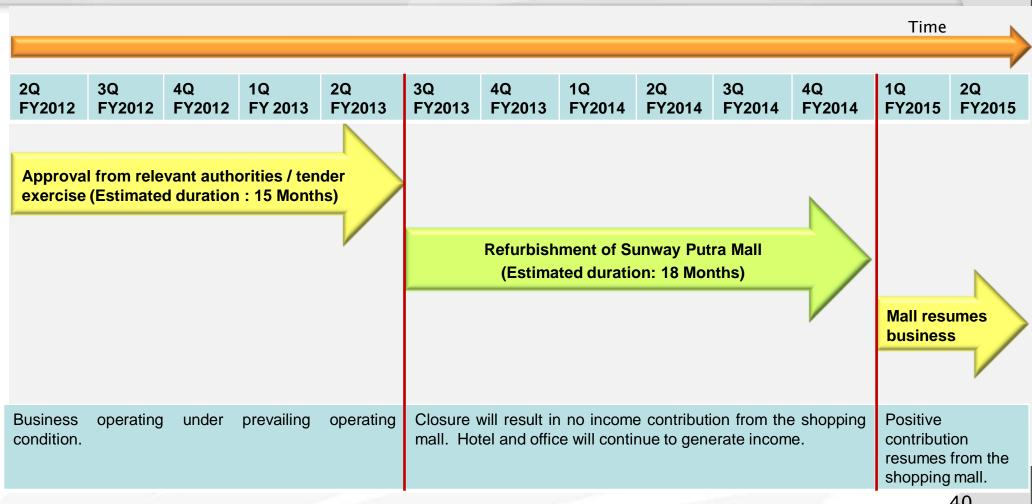
Merchandise Mix-Spectrum

www.Sunw	AY REIT.com
Category	Definition
1 st Liner	Louis Vuitton, Prada, Christian Dior, Chanel, Hermes, YSL
2 nd Liner	Emporio Armani, Burberry, DKNY, Dunhill, Tods
 Bridge	FENDI, BCBG, MAX & Co, Ralph Lauren
Low Bridge	Polo Jeans, Coach, A/X, DKNY Jeans, FCUK
High Commercial	Guess, ZARA, MANGO, Esprit, Aldo, RAOUL, Shu Uemura, Bobbi Brown, Forever New, G2000
Lifestyle	Uniqlo, Topshop, Fossil, Dorothy Petrkins, Diva, Forever 21, H&M, Miss Selfridge, Charles & Keith
Basic Casual	Giordano, Cotton On, Bossini, Bata, Swatch
Fashion Edge	Catch Up, Discreet, 77 th Street, 2PM.COM, Graffiti, Fatimah Songket, Beatrice Looi, Lord's Tailor



Preliminary Timeline for Refurbishment Plan

WWW. SUNWAY REIT, com



40

Source: Sunway REIT



Double Digit ROI

-Retail Mall NPI doubled post refurbishment

WWW. SUNWAY REIT. com



nice discount of	THE RESERVE OF THE PROPERTY OF THE PARTY OF
Illustrations are artists'	impression only, subject to approval from relevant authorities

Description	Value Creation
Estimated Investment	RM 200.0 million
Estimated Incremental Income	RM 25.0- 30.0 million
Expected ROI	12.5% - 15.0%
Estimated Construction Duration	15 - 18 months



Litigations

- Certainty over possession and control

WWW. SUNWAY REIT, com



- OSK Trustees Berhad and Sunway REIT brought the action against Metroplex to deliver possession and control of Putra Place
- The High Court declared OSK Trustees Berhad as the legal owner of Putra Place.
- To deliver possession by 1 July 2011

Court of Appeal

- Metroplex filed an appeal against High Court's decision.
- Court of Appeal dismissed the appeal on 27 September 2011.
- Sunway REIT took full control and possession of Sunway Putra Place on 28 September 2011

Federal Court

- Metroplex seek application for leave to appeal to Federal Court on 29 September 2011.
- On 4 October 2011, Federal Court dismissed the application for the stay of execution.
- On 20 February 2012, Federal Court dismissed the application for leave to appeal.
- Sunway REIT intends to enforce the recovery of damages including mesne profits and costs.



Driving values through sufficient ble

WWW. SUNWAY REIT. com

6. Capital Management



- Proactive Capital Management

WWW. SUNWAY REIT. com

- The main objective of initiating the exercise is to manage:
 - 1. Refinancing risk -Staggering debt maturing
 - 2. Interest rate management optimize debt profile (floating vs. fixed)
- The prevailing low interest rate environment offers opportunities for potential interest savings and lowering of overall cost of debt.
- YTD FY2012, Sunway REIT has entered into the following debt facilities:
 - 1. Short-term loan and revolving credit facilities amounting to RM760 million and RM90 million respectively, pending issuance of debt papers.
 - 2. 3-year fixed rate term loan of USD100 million (equivalent to RM310 million); hedged with cross-currency swap



- Proactive Capital Management

WWW. SUNWAY REIT. com

- Proposed issuance of 7-year RM1.6bn Commercial Paper programme. The proposal has been approved by the Securities Commission on 14 March 2012 with a rating of P1(s) assigned by RAM. The program is fully underwritten by a local financial institution.
- The programme limit of the CP programme shall be as follows:
 - (a) RM1.25 billion in nominal value for the first three (3) years (commencing on the date of first issuance of the CPs; and
 - (b) RM1.6 billion in nominal value thereafter until expiry of the CP programme



- Proactive Capital Management

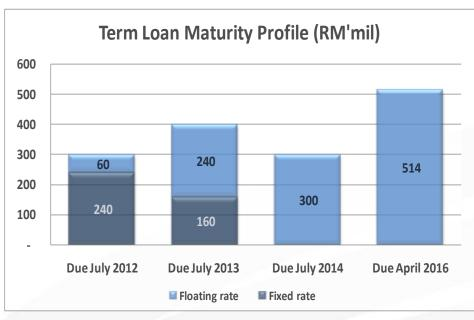
WWW. SUNWAY REIT. com

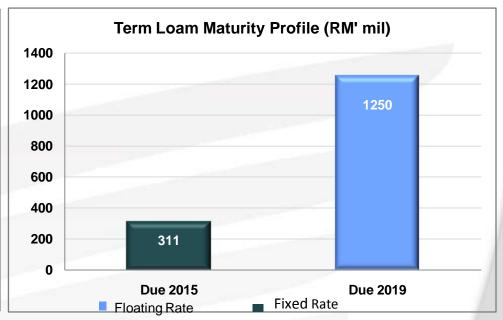
Debt Profile (Pre CM initiative)

Term Loan (RM' million)	1,514.0 ¹
Average cost of Debt	4.67%
Debt service cover ratio (DSCR)	3.8
Gearing ratio	35.3%

Debt Profile (post CM initiative)

Term Loan (RM' million)	1,561.0
Average cost of Debt	4.0%
Debt service cover ratio (DSCR)	4.4
Gearing ratio	35.3%





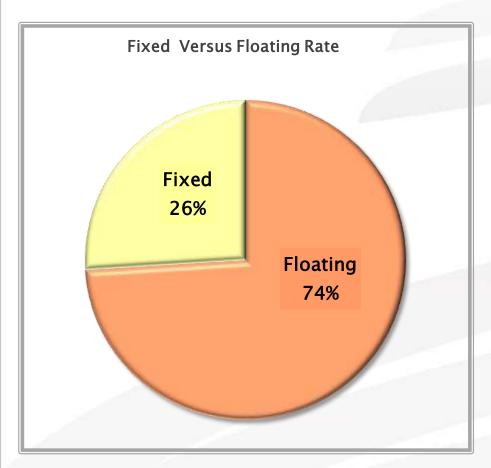
¹ Excluding revolving loans of RM47m. Source: Sunway REIT



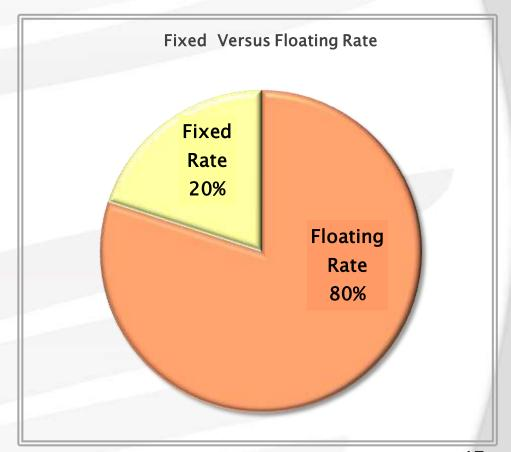
- Proactive Capital Management

WWW. SUNWAY REIT. com

Debt Profile (Pre CM Initiative)



Debt Profile (Post CM Initiative)



Source: Sunway REIT



Driving values through sufficient


WWW. SUNWAY REIT. com

7. The Largest REIT in Malaysia




Dominant REIT in Malaysia

WWW. SUNWAY REIT. com



Source: Bloomberg as at 29 February 2012





Source: Bloomberg as at 29 February 2012



Dominant REIT in Malaysia

WWW. SUNWAY REIT. com





Source: Bloomberg as at 29 Feb 2012

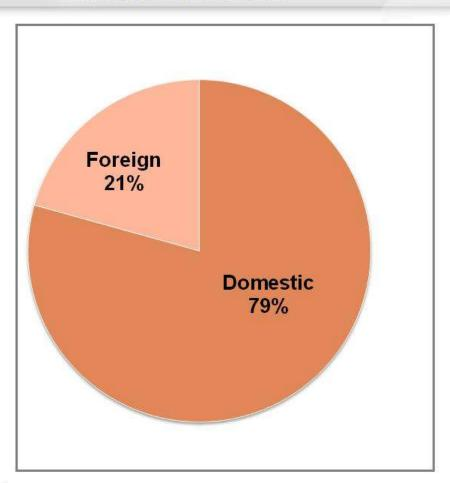


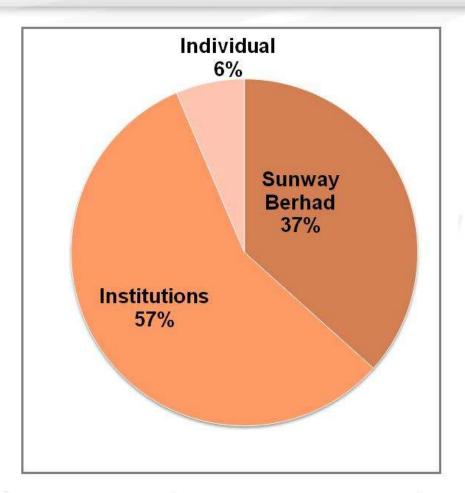
Driving yalues

Sunway REIT Unitholders Information:

-Solid institutional backing

WWW. SUNWAY REIT. com







Driving values through suffainable

WWW. SUNWAY REIT. com

8. Conclusion



Conclusion

WWW. SUNWAY REIT, com

The largest REIT in Malaysia (Asset size and market capitalization)

Core assets in townships with robust growth

Reputable sponsor with large visible pipeline assets

Key growth drivers through acquisitions and organic growth

Proactive capital management



Appendices

WWW. SUNWAY REIT. com

Appendix 1: Putra Place Acquisition

Appendix 2: Recent Development in Bandar Sunway

Appendix 3: Organic Growth Information

Appendix 4: Summary of Key Agreements

Appendix 5: REIT Manager Fees' Structure



WWW. SUNWAY REIT. com

Appendix 1: Putra Place Acquisition



Growing Foothold in Kuala Lumpur

WWW. SUNWAY REIT. com

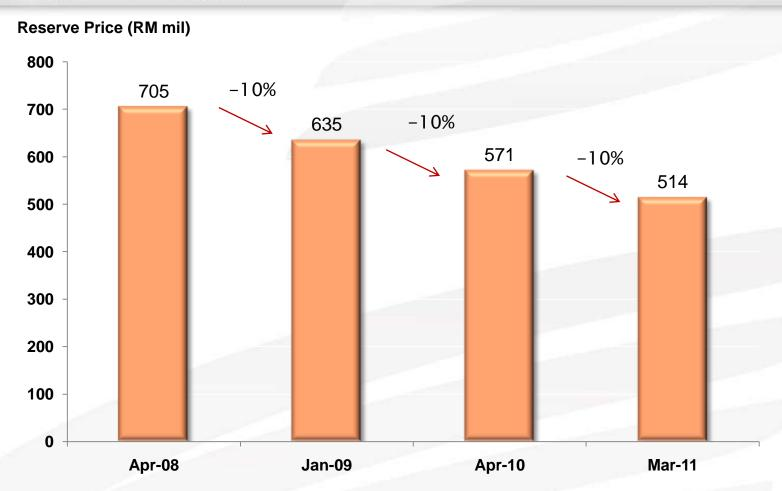
	Existing Portfolio	Putra Place	Enlarged Portfolio
Number of assets class:	3	1	4
Hospitality	3	1	4
Office	<u>2</u>	<u>1</u>	<u>3</u>
Sub total	8	3	11
Asset value (RM'million)	3,803	576 ¹	4,379
Geographical diversification (by asset value)			
Bandar Sunway, Petaling Jaya	85.5%		74.4%
Kuala Lumpur	5.0%	100.0%	17.5%
• Ipoh	1.3%	-	1.1%
Seberang Jaya, Penang	8.2%	<u>-</u>	7.0%

Note 1: Valuation by Knight Frank on 16 March 2011 is at RM576 million while the price paid by Sunway REIT for the Putra Place is at RM513.94 million



Putra Place – Property Auction History

WWW. SUNWAY REIT. com





Driving values through sufficient

WWW.SUNWAY REIT.com

Appendix 2: Recent Development in Bandar Sunway





Sunway University

-GFA of >600,000 sq. ft. , More than 9,000 students

WWW. SUNWAY REIT. com



- •New expansion completed Jan 2011
- •GFA: 4,500 sq. ft.
- •Sunway Le Gordon Bleu prgramme and HR department
- Previously was empty land



Proposed new 12-storey academic block

Tier Five: Excellent universities in the Setara 2009 exercise

Code	Institution		
В	Curtin University of Technology Sarawak Campus		
Α	International Islamic University Malaysia		
В	International Medical University		
В	Management and Science University		
D	Monash University Sunway Campus		
В	Sunway University College		
В	Swinburne University of Technology Sarawak Campus		
В	Taylor's University College		
В	The University of Nottingham Malaysia Campus		
Α	Universiti Kebangsaan Malaysia		
В	Universiti Kuala Lumpur		
Α	Universiti Malaya		
В	Multimedia University		
Α	Universiti Putra Malaysia		
Α	Universiti Sains Malaysia		
Α	Universiti Teknologi Malaysia		
Α	Universiti Teknologi Mara		
В	Universiti Teknologi Petronas		



Historical moment on 17 Dec 2010: The Chancellor Yang Berbahagia Tan Sri Dato' Seri Dr. Jeffrey Cheah, AO receiving the letter of approval from YB Dato' Seri Mohamed Khaled Nordin, Minister of Higher Education




Monash University, Sunway Campus -GFA of >850,0000 sq. ft, More than 4,000 students

WWW. SUNWAY REIT. com

New Monash University Sunway student residence



- Expect more than 2,000 students
- More than 500 car parks



Monash University, Sun way Campus



Jeffrey Cheah School of Medicine and Health Sciences, Monash University, Sunway Campus

Source: Sunway Berhad



Sunway South Quay: International lakeside metropolis -potential 4,000 new units boasting 20,000 new residents with high spending power

WWW. SUNWAY REIT. com

Artist's impression of **Sunway South Quay** upon full completion. Expected 4,000 new units or 20,000 new high net-worth residents when fully completed.



77 units of BayRocks Garden Waterfront Villas with gross built up areas of more than 6,000 sq. ft.



LaCosta Lakeside Condominiums



- Launched on Q1 2011
- 377 units
- 850 car parks
- Artist's impression

A'marine Lakeside Condominiums

- •242 units:
- •540 car parks
- Artist's impression





- •En bloc sales to Korean investors
- Handover in 1H2011
- •249 units
- •Car park: 540 car parks



Driving values through sullainable

WWW. SUNWAY REIT. com

Appendix 3: Organic Growth Information



Organic growth -Bustling township factor

WWW. SUNWAY REIT. com

Thriving developments around Sunway Integrated Resort City (SIRC):

New projects/expansions undertaken by sponsor	· · · · · · · · · · · · · · · · · · ·	
1. The Pinnacle	Grade A office building	5,000 office staff
2. Sunway Pyramid 3	Expansion of Sunway Pyramid	1,000 residents
3. Sunway University		
4. Monash University, Sunway Campus	Educational institution	5,500 students
5. Sunway South Quay	International lakeside metropolis	4,700 residents
	16,200	
	0.5 visitation per year*365 days	
Forecast new visitation		2.96 million
Current annual visitation to Sunway Integrated Resort City (SIRC)		30 million

9.9% growth of visitations to Sunway township over next 3

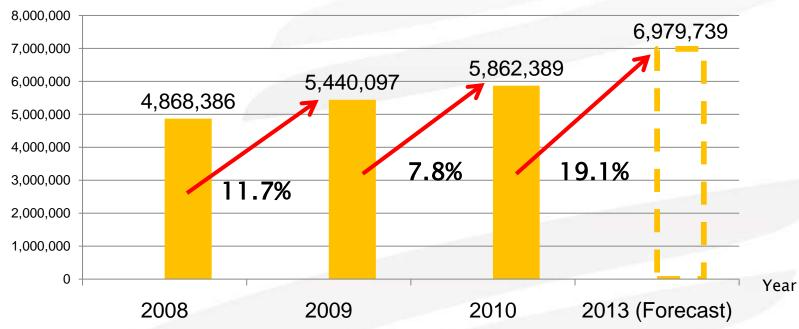




Car counts trend for Sunway Pyramid Shopping Mall

WWW. SUNWAY REIT. com

Annual car counts



	2008	2009	2010	2013 (Forecast)
Car park number	3,721	3,791	3,808	5,308
Car turn per day	3.6	3.9	4.2	3.9



through sufficient bles

WWW. SUNWAY REIT. com

Appendix 4: Summary of Key Agreements



HOTEL MASTER LEASE AGREEMENT

WWW. SUNWAY REIT. com

Calculation of Total Rent

- Total Rent: The higher of Variable Rent or Guaranteed Rent (1)
 - Variable Rent: Base Rent plus 70.0% of (Gross Operating Profit less Master Lease Expenses)
 - Base Rent: 20.0% of Revenue
 - Gross Operating Profit: Revenue less Operating Expenses
 - Master Lease Expenses: FF&E Reserve, hotel management fee, Base Rent

Duration

- Term: 10 years commencing from the Completion Date which is the listing date of Sunway REIT
- Option term: An additional 10 years

Other

- FF&E Reserve: 2.5% of anticipated Revenue for the year
- Maximum hotel management fee (Sunway Resort Hotel & Spa and Pyramid Tower Hotel): 5.0% of annual Gross Operating Profit for the five years after 1 July 2008, then 7.5% of annual Gross Operating Profit through the end of the Term
- Maximum hotel management fee (Sunway Hotel Seberang Jaya): The aggregate of 1.5% of revenue and 8.0% of gross operating profit for the ten years after 1 October 2008, then at a rate to be negotiated through the end of the Term

Source: Sunway REIT management.

Guaranteed Rent in respect of Sunway Resort Hotel & Spa and Pyramid Tower Hotel consists of RM42,044,934 for FY 2011 and FY 2012, being 80% of projected Variable Rent for FY 2011 plus RM144,000, and RM31,569,701 for each of the financial years for the remaining 10-year term, being 60% of Variable Rent for Sunway Resort Hotel & Spa and Pyramid Tower Hotel for 2011 + RM144,000. Guaranteed Rent in respect of Sunway Hotel Seberang Jaya consists of RM4,506,726 for FY 2011 and FY 2012, being 80% of projected Variable Rent for Sunway Hotel Seberang Jaya for FY 2011, and RM3,380,044 for each of the financial years for the remaining 10-year term being 60% of Variable Rent for Sunway Hotel Seberang Jaya for 2011.



HOTEL MASTER LEASE AGREEMENT

WWW. SUNWAY REIT. com

Calculation of Rent

- Rent: Base Rent plus 95.0% of Gross Operating Profit
 - Base Rent: 20.0% of Gross Operating Revenue
 - Gross Operating Profit: Gross Operating Revenue less Operating Costs less Base Rent

Duration

- Term: Three years commencing from the Completion Date which is the listing date of Sunway REIT
- Option term: Three additional years

Source: Sunway REIT management.



RIGHT OF FIRST REFUSAL

WWW. SUNWAY REIT. com

Future properties involved

- Investment properties that:
 - Are located in Malaysia and the Asia-Pacific region
 - Are from time to time owned by Sunway Berhad and its 100% owned subsidiaries ("Sunway Entity"); and

Mechanics

- In the event that any Sunway Entity intends to offer the investment properties for sale to any third party at a specific offer price and at specific terms:
 - The Sponsor shall or the relevant Sunway Entity shall first extend the offer to the Trustee at the same or better offer price and terms
 - This Right of First Refusal does not apply to any intra-group transfers amongst Sunway Berhad and its subsidiaries

Term

■ The Right of First Refusal will continue so long as (1) The Manager is a subsidiary of Sunway Berhad; (2) Sunway Berhad holds at least a 20% interest in Sunway REIT; and (3) Sunway REIT remains on the Official List

Source: Sunway REIT management.



Driving values through suffainable

WWW. SUNWAY REIT. com

Appendix 5: REIT Manager Fees' Structure



Annual Manager Fee for Sunway REIT Manager Sdn. Bhd.

WWW. SUNWAY REIT, com

1. Base fee

0.3% per annum of Total Asset Value (exclusive of tax, if any) accruing monthly and payable to the Manager every Quarter Year in arrear;

2. Performance fee

3.0% of Net Property Income (exclusive of tax, if any) but before deduction of fees payable to the Property Manager pursuant to the Property Management Agreement payable every Quarter Year;

3. Acquisition fee

1% of acquisition price of any future Assets of Sunway REIT or a Single-Purpose Company acquired by the Trustee for Sunway REIT (pro rated if applicable to the portion of the interest in Real Estate or Single-Purpose Company purchased by the Trustee for Sunway REIT);

4. Divestment fee

0.5% of sale price of any Asset of Sunway REIT or a Single-Purpose Company sold or divested by the Trustee (pro rated if applicable to the proportion of the interest of Sunway REIT in the Assets of Sunway REIT sold).



WWW. SUNWAY REIT. com

For further information on this presentation kit, please kindly contact:

Crystal Teh

Sunway REIT Management Sdn. Bhd.

(The Manager of Sunway REIT)

Email: crystalt@sunway.com.my

Contact: +603 5639 8864

Website of Sunway REIT: www.sunwayreit.com