# **RHB** Small Cap Asean Research

23 May 2023

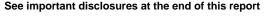
# Taliworks Corporation (TWK MK)

### Fret Not, Construction Is Making Its Way; Keep BUY

- Keep BUY, SOP-derived TP drops to MYR1.01 from MYR1.06, 22% upside with 8% FY24F yield. Taliworks Corporation's 1Q23 core profit is below estimates, at just 14% of our and Street full-year projections. The negative deviation was partly due to higher-than-expected costs and the slow progress of its Sungai Rasau projects. A first interim dividend of 1.65 sen per share was declared in 1Q23. We still favour this company, due to its defensive earnings base, attractive c.8% FY24F yield and cheap market valuation of 10.3x FY24 EV/EBITDA (-2SD below the 5-year mean).
- 1Q23 core earnings totalled MYR10m (-2% YoY). This was due to to the lower volume of metered sales for TWK's water division, at 88.1m cu m (1Q22: 89.9m cu m) for Sungai Selangor Water Treatment Plant Phase 1 operations. Meanwhile, its construction arm saw a >100% YoY jump in EBIT, backed by better YoY progress for the Sungai Rasau projects, Nevertheless, management highlighted that the Sungai Rasau projects are in the midst of securing requisite approvals from the authorities, which explains its sluggish progress at present. We estimate progress to be 4-6% as at end-1Q23 (end-FY22: 2%) vs an initial 17% targeted completion in FY22.
- 1Q23 average daily traffic (ADT) for the Grand Saga (51%-owned) and Grand Sepadu (37.5%-owned) highways grew by 11% YoY and 6% YoY. ADT growth in the Grand Saga highway was due to the opening of Sungai Besi Ulu-Kelang Elevated Expressway (SUKE), which led to a 3% YoY EBIT growth for the toll business in 1Q23. The renewable energy (RE) segment, meanwhile, registered sales of MYR6.4m in 1Q23 (4Q22: MYR5.6m) – reflecting stronger numbers post-solar panel replacement at the SaTerm solar facility.
- We cut FY23-25F earnings by 13%, 8% and 1% after: i) Factoring in a more conservative timeline for the completion of the Sungai Rasau projects; and ii) higher loss estimates for its waste management associate (amid continuing deduction of dividends on preference shares in the absence of a tariff revision). After adjusting our projections and rolling over the valuation base year to FY24 from FY23, our SOP-based TP drops to MYR1.01. Our TP also includes a 0% ESG premium, in line with our in-house proprietary methodology. Our ESG score of 3.0 remains put despite the weightage change of the E, S and G pillars (see last paragraph for more details). Long-term catalysts include a potential involvement in phase 2 of the Sungai Rasau Water Supply Scheme expected in 2025-2026, in our view.
- Key risks include a slower-than-expected economic recovery and negative effects of any changes in government policies.
- ESG framework update. As there is now greater focus on the E pillar on critical climate change issues, we tweaked our ESG weightage. Henceforth, we assign a weightage of 50% to the E pillar, followed by 25% each to the S and G pillars. Further details are in our 2 May thematic research note titled <u>Envisioning a Better Future</u>.

Forecasts and Valuation	Dec-21	Dec-22	Dec-23F	Dec-24F	Dec-25F
Total turnover (MYRm)	303	338	465	606	584
Recurring net profit (MYRm)	79	54	64	77	88
Recurring net profit growth (%)	35.5	(31.7)	18.5	20.7	15.2
Recurring P/E (x)	21.31	31.19	26.32	21.80	18.92
P/B (x)	1.8	2.1	2.3	2.3	2.4
P/CF (x)	12.69	19.32	12.05	12.08	10.47
Dividend Yield (%)	8.0	8.0	8.0	8.0	8.0
EV/EBITDA (x)	10.54	12.27	11.25	10.33	8.74
Return on average equity (%)	8.4	6.5	8.4	10.6	12.4
Net debt to equity (%)	net cash	15.1	10.3	12.7	15.2

Source: Company data, RHB



Market Dateline / PP 19489/05/2019 (035080)

# Malaysia Results Review 🦄

Utilities | Utilities

### Buy (Maintained)

Target Price (Return):	MYR1.01 (+22%)
Price (Market Cap):	MYR0.83 (USD368m)
ESG score:	3.00 (out of 4)
Avg Daily Turnover (MYR/USD)	0.52m/0.12m

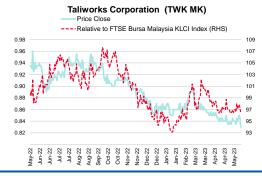
#### Analyst

Adam Bin Mohamed Rahim +603 9280 8682 adam.mohamed.rahim@rhbgroup.com



#### Share Performance (%)

	YTD	1m	3m	6m	12m
Absolute	(4.1)	(1.2)	(6.8)	(5.7)	(12.2)
Relative	1.0	(1.0)	(3.7)	(4.1)	(3.8)
52-wk Price low	52-wk Price low/high (MYR)				



Source: Bloomberg

#### Overall ESG Score: 3.00 (out of 4)

#### E: GOOD

TWK integrates environmental management throughout the life cycle of each project. Some practices include tracking, managing and minimising air pollution and greenhouse gas emissions, and waste and effluents generated from across all areas of operations.

S: GOOD

TWK prioritises work-life balance and, as such, provides for employees' welfare and well-being towards a better integration of life and career. Employee training and development costs increased by >100% to MYR1.1m in 2019, and up-to-date health & safety policies are in place. **G: GOOD** 

While some elements of integrated reporting have been embodied in its annual report, overall, it is not an integrated report based on the parameters set by the International Integrated Reporting Council. Women make up only 16% of the Board, and the remuneration committee does not provide oversight on remuneration for senior management. TWK engages a third-party investor relations outfit to facilitate its communications with the investment community, and holds periodic meetings with the latter.

#### Note:

Small cap stocks are defined as companies with a market capitalization of less than USD0.5bn.



### Small Cap **Asean Research**

**Utilities** | Utilities

23 May 2023

### **Financial Exhibits**

Asia	Financial summary (MYR)	Dec-21	Dec-22	Dec-23F	Dec-24F	Dec-25F
Malaysia	Recurring EPS	0.04	0.03	0.03	0.04	0.04
Utilities	DPS	0.07	0.07	0.07	0.07	0.07
Taliworks Corporation	BVPS	0.45	0.39	0.36	0.36	0.34
ТШК МК	Return on average equity (%)	8.4	6.5	8.4	10.6	12.4
Buy			_			
Valuation basis	Valuation metrics	Dec-21	Dec-22	Dec-23F	Dec-24F	Dec-25F
SOP	Recurring P/E (x)	21.31 1.8	31.19 2.1	26.32 2.3	21.80 2.3	18.92 2.4
30F	P/B (x) FCF Yield (%)	7.8	5.0	8.0	8.0	9.2
Kou drivoro	. ,		8.0	8.0	8.0	9.2
Key drivers	Dividend Yield (%) EV/EBITDA (x)	8.0 10.54	12.27	11.25	10.33	8.74
<ul> <li>i. Stable operations;</li> <li>ii. Favourable outcome on tariff hikes;</li> </ul>	EV/EBIT (x)	13.52	15.79	15.10	13.53	10.87
iii. Lower losses at associate companies		13.52	13.79	13.10	13.33	10.07
Kovricko	Income statement (MYRm)	Dec-21	Dec-22	Dec-23F	Dec-24F	Dec-25F
Key risks	Total turnover	303	338	465	606	584
Key downside risks include a slower-than-expected	Gross profit	140	137	118	134	169
economic recovery and negative effects of any changes in government policies.	EBITDA	152	150	159	176	210
	Depreciation and amortisation	(33)	(33)	(41)	(42)	(41)
Company Profile	Operating profit	119	117	118	134	169
Taliworks Corp is a pure-play infrastructure company	Net interest	(19)	(18)	(16)	(14)	(17)
primarily engaged in water treatment, supply and	Pre-tax profit	114	82	106	125	160
distribution - which involves management, operations	Taxation	(12)	(15)	(25)	(30)	(38)
& maintenance (O&M) of water treatment plants and	Reported net profit	79	55	64	77	88
water distribution systems. It is also engaged in highway toll concessionaires, engineering &	Recurring net profit	79	54	64	77	88
construction, and waste management	Cash flow (MYRm)	Dec-21	Dec-22	Dec-23F	Dec-24F	Dec-25F
	Change in working capital	10	(15)	5	(7)	(12)
	Cash flow from operations	132	87	139	139	160
	Capex	(1)	(4)	(5)	(5)	(5)
	Cash flow from investing activities	70	226	101	(13)	(9)
	Dividends paid	(133)	(133)	(100)	(133)	(133)
	Cash flow from financing activities	(204)	(326)	(163)	(165)	(192)
	Cash at beginning of period	87	62	49	126	87
	Net change in cash	(2)	(13)	77	(39)	(41)
	Ending balance cash	84	49	126	87	46
	Balance sheet (MYRm)	Dec-21	Dec-22	Dec-23F	Dec-24F	Dec-25F
	Total cash and equivalents	409	170	197	172	146
	Tangible fixed assets	6	132	132	132	132
	Total investments	270	251	248	246	243
	Total assets	1,943	1,854	1,905	1,814	1,740
	Short-term debt	30	30	29	30	30
	Total long-term debt	329	299	269	269	260
	Total liabilities	786	806	927	821	791
	Total equity	1,157	1,048	978	994	949
	Total liabilities & equity	1,943	1,854	1,905	1,814	1,740
	Key metrics	Dec-21	Dec-22	Dec-23F	Dec-24F	Dec-25F
	Revenue growth (%)	(4.8)	11.6	37.6	30.4	(3.6)
	Recurrent EPS growth (%)	35.5	(31.7)	18.5	20.7	(8.8)
	Gross margin (%)	46.2	40.5	25.5	22.1	28.9
	Operating EBITDA margin (%)	50.3	44.4	34.2	29.0	35.9
	Net profit margin (%)	25.9	16.3	13.7	12.7	15.1
	Dividend payout ratio (%)	169.5	241.3	209.3	173.4	150.4
	Capex/sales (%)	0.4	1.1	209.3	0.9	0.9
	Saperiadies (70)	0.4	1.1	1.1	0.5	
	Interest cover (x)	6.22	6.49	7.51	9.41	9.93

Source: Company data, RHB



Utilities | Utilities

### 23 May 2023

### Figure 1: TWK's results

FYE Dec (MYRm)	1Q22	4Q22	1Q23	QoQ (%)	YoY (%)	Comments
Revenue	74.8	85.9	93.5	8.9	25.0	Higher revenue from the RE segment, as well as its toll highways and construction businesses.
EBIT	23.4	36.2	24.3	-32.8	3.9	
EBIT margin (%)	31%	42%	26%			
Finance cost	(4.5)	(4.5)	(4.4)	1.2	2.1	
Share of JV	0.5	4.5	0.5	-88.9	-9.3	
Share of associate	(2.4)	(11.2)	(4.8)	57.4	-97.1	
Pre-tax profit	17.0	25.0	15.7	-37.5	-8.1	
Pre-tax margin (%)	23%	29%	17%			
Tax	(5.5)	2.1	(4.0)	>-100	28.1	
Effective tax rate (%)	33%	-8%	25%			
Minority interest	(0.9)	(6.2)	(1.6)	73.8%	-76.8	
Net profit	10.3	21.0	10.1	-52.1	-2.4	
Core profit	10.3	20.0	10.1	-49.7	-2.4	Below expectations.
Core net margin (%)	14%	23%	11%			

Source: Company data, RHB

#### Figure 2: TWK's segmental results

FYE Dec (MYRm)	1Q22	4Q22	1Q23	QoQ (%)	YoY (%)	Comments
Revenue						
Water treatment, supply and distribution	45.2	46.8	52.0	11.3	15.0	Total sales were affected by the electricity rebate, which was then passed on to Pengurusan Air Selangor.
Construction	7.8	(1.5)	12.0	>100	53.8	
Toll highway	20.6	33.7	21.9	-35.1	6.3	Opening of SUKE highway in Sep 2022.
Others	1.3	1.3	1.3	0.0	0.0	
Renewables	0.0	5.6	6.4	14.6	na	
EBIT						
Water treatment,	4	40 7		40 7		
supply and distribution	15.7	12.7	15.1	18.7	-3.6	Lower metered sales due to the lower number of billing days.
Construction	0.0	(0.6)	0.2	>100	>100	
Toll highway	8.9	20.4	9.2	-55.0	3.0	
Others	(1.2)	1.1	(2.8)	>-100	>-100	
Renewables		2.7	2.6	-1.7%	nm	

Source: Company data, RHB



### 23 May 2023

#### Figure 3: Taliworks' SOP valuation

Utilities | Utilities

Highway assets	Stake	FY24F FCFE	Per share	Comment
Grand Saga	51%	694.4	0.34	WACC of 6%, concession up to 2045 with four toll rate hikes assumed.
Grand Sepadu (45%				
economic benefit)	45%	119.4	0.06	WACC of 6%, concession up to 2032 with two toll rate hikes assumed.
Water assets	100%	459.4	0.23	WACC of 6%, concession up to 2036 with a contracted base supply rate assumed No extension to the Langkawi water asset.
Waste management asset	35%	312.8	0.16	WACC of 6%, concession up to 2033.
		P/E		
Construction	100%	12.0	0.06	We think that this target P/E is fair, as it is within the range ascribed to the construction peers under our coverage.
Solar assets	100%	204.5	0.10	WACC of 7.0%, 13 years remaining for concession.
Net cash/(debt)		140.8	0.07	Adjusted to exclude net debts included in FCFE calculation for Grand Saga, water and solar assets.
No. of shares (m)		2,015.8		
Intrinsic value per share		2,054.0	1.01	
0% ESG discount/premium			0.00	
Target price			1.01	

Source: Company data, RHB

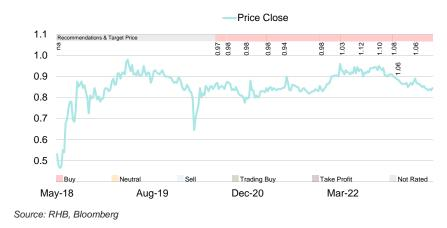


Small Cap Asean Research

**Utilities** | Utilities

### 23 May 2023

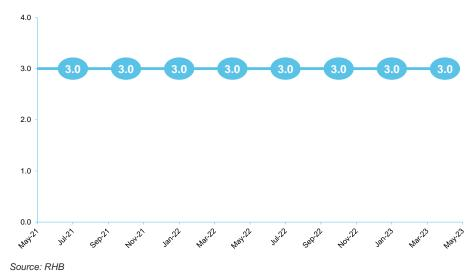
### **Recommendation Chart**



Date	Recommendation	Target Price	Price
	Recommendation	•	
2023-02-17	Buy	1.06	0.88
2022-11-22	Buy	1.06	0.88
2022-11-02	Buy	1.08	0.92
2022-08-24	Buy	1.10	0.93
2022-05-27	Buy	1.12	0.93
2022-02-23	Buy	1.03	0.93
2021-11-16	Buy	0.98	0.86
2021-08-24	Buy	0.94	0.85
2021-05-20	Buy	0.94	0.85
2021-03-01	Buy	0.98	0.83
2020-11-17	Buy	0.98	0.82
2020-08-21	Buy	0.98	0.87
2020-07-02	Buy	0.97	0.86
-			

Source: RHB, Bloomberg

### **ESG** Rating History



See important disclosures at the end of this report Market Dateline / PP 19489/05/2019 (035080)



#### **RHB Guide to Investment Ratings**

Buy:	Share price may exceed 10% over the next 12 months
Trading Buy:	Share price may exceed 15% over the next 3 months, however longer-
	term outlook remains uncertain
Neutral:	Share price may fall within the range of +/- 10% over the next
	12 months
Take Profit:	Target price has been attained. Look to accumulate at lower levels
Sell:	Share price may fall by more than 10% over the next 12 months
Not Rated:	Stock is not within regular research coverage

#### **Investment Research Disclaimers**

RHB has issued this report for information purposes only. This report is intended for circulation amongst RHB and its affiliates' clients generally or such persons as may be deemed eligible by RHB to receive this report and does not have regard to the specific investment objectives, financial situation and the particular needs of any specific person who may receive this report. This report is not intended, and should not under any circumstances be construed as, an offer or a solicitation of an offer to buy or sell the securities referred to herein or any related financial instruments.

This report may further consist of, whether in whole or in part, summaries, research, compilations, extracts or analysis that has been prepared by RHB's strategic, joint venture and/or business partners. No representation or warranty (express or implied) is given as to the accuracy or completeness of such information and accordingly investors should make their own informed decisions before relying on the same.

This report is not directed to, or intended for distribution to or use by, any person or entity who is a citizen or resident of or located in any locality, state, country or other jurisdiction where such distribution, publication, availability or use would be contrary to the applicable laws or regulations. By accepting this report, the recipient hereof (i) represents and warrants that it is lawfully able to receive this document under the laws and regulations of the jurisdiction in which it is located or other applicable laws and (ii) acknowledges and agrees to be bound by the limitations contained herein. Any failure to comply with these limitations may constitute a violation of applicable laws.

All the information contained herein is based upon publicly available information and has been obtained from sources that RHB believes to be reliable and correct at the time of issue of this report. However, such sources have not been independently verified by RHB and/or its affiliates and this report does not purport to contain all information that a prospective investor may require. The opinions expressed herein are RHB's present opinions only and are subject to change without prior notice. RHB is not under any obligation to update or keep current the information and opinions expressed herein or to provide the recipient with access to any additional information. Consequently, RHB does not guarantee, represent or warrant, expressly or impliedly, as to the adequacy, accuracy, reliability, fairness or completeness of the information and opinion contained in this report. Neither RHB (including its officers, directors, associates, connected parties, and/or employees) nor does any of its agents accept any liability for any direct, indirect or consequential losses, loss of profits and/or damages that may arise from the use or reliance of this responsibility or liability is hereby expressly disclaimed.

Whilst every effort is made to ensure that statement of facts made in this report are accurate, all estimates, projections, forecasts, expressions of opinion and other subjective judgments contained in this report are based on assumptions considered to be reasonable and must not be construed as a representation that the matters referred to therein will occur. Different assumptions by RHB or any other source may yield substantially different results and recommendations contained on one type of research product may differ from recommendations contained in other types of research. The performance of currencies may affect the value of, or income from, the securities or any other financial instruments referenced in this report. Holders of depositary receipts backed by the securities discussed in this report assume currency risk. Past performance is not a guide to future performance. Income from investments may fluctuate. The price or value of the investments to which this report relates, either directly or indirectly, may fall or rise against the interest of investors.

This report may contain comments, estimates, projections, forecasts and expressions of opinion relating to macroeconomic research published by RHB economists of which should not be considered as investment ratings/advice and/or a recommendation by such economists on any securities discussed in this report.

This report does not purport to be comprehensive or to contain all the information that a prospective investor may need in order to make an investment decision. The recipient of this report is making its own independent assessment and decisions regarding any securities or financial instruments referenced herein. Any investment discussed or recommended in this report may be unsuitable for an investor depending on the investor's specific investment objectives and financial position. The material in this report is general information intended for recipients who understand the risks of investing in financial instruments. This report does not take into account whether an investment or course of action and any associated risks are suitable for the recipient. Any recommendations contained in this report must therefore not be relied upon as investment advice based on the recipient's personal circumstances. Investors should make their own independent evaluation of the information contained herein, consider their own investment objective, financial situation and particular needs and seek their own financial, business, legal, tax and other advice regarding the appropriateness of investing in any securities or the investment strategies discussed or recommended in this report.

This report may contain forward-looking statements which are often but not always identified by the use of words such as "believe", "estimate", "intend" and "expect" and statements that an event or result "may", "will" or "might" occur or be achieved and other similar expressions. Such forward-looking statements are based on assumptions made and information currently available to RHB and are subject to known and unknown risks, uncertainties and other factors which may cause the actual results, performance or achievement to be materially different from any future results, performance or achievement, expressed or implied by such forward-looking statements. Caution should be taken with respect to such statements and recipients of this report should not place undue reliance on any such forward-looking statements, whether as a result of new information, future events or circumstances after the date of this publication or to reflect the occurrence of unanticipated events.

The use of any website to access this report electronically is done at the recipient's own risk, and it is the recipient's sole responsibility to take precautions to ensure that it is free from viruses or other items of a destructive nature. This report may also provide the addresses of, or contain hyperlinks to, websites. RHB takes no responsibility for the content contained therein. Such addresses or hyperlinks (including addresses or hyperlinks to RHB own website material) are provided solely for the recipient's convenience. The information and the content of the linked site do not in any way form part of this report. Accessing such website or following such link through the report or RHB website shall be at the recipient's own risk.

This report may contain information obtained from third parties. Third party content providers do not guarantee the accuracy, completeness, timeliness or availability of any information and are not responsible for any errors or omissions (negligent or otherwise), regardless of the cause, or for the results obtained from the use of such content. Third party content providers give no express or implied warranties, including, but not limited to, any warranties of merchantability or fitness for a particular purpose or use. Third party content providers shall not be liable for any direct, indirect, incidental, exemplary, compensatory, punitive, special or consequential damages, costs, expenses, legal fees, or losses (including lost income or profits and opportunity costs) in connection with any use of their content.

The research analysts responsible for the production of this report hereby certifies that the views expressed herein accurately and exclusively reflect his or her personal views and opinions about any and all of the issuers or securities analysed in this report and were prepared independently and autonomously. The research analysts that authored this report are precluded by RHB in all circumstances from trading in the securities or other financial instruments referenced in the report, or from having an interest in the company(ies) that they cover.

The contents of this report is strictly confidential and may not be copied, reproduced, published, distributed, transmitted or passed, in whole or in part, to any other person without the prior express written consent of RHB and/or its affiliates. This report has been delivered to RHB and its affiliates' clients for information purposes only and upon the express understanding that such parties will use it only for the purposes set forth above. By electing to view or accepting a copy of this report, the recipients have agreed that they will not print, copy, videotape, record, hyperlink, download, or otherwise attempt to reproduce or re-transmit (in any form including hard copy or electronic distribution format) the contents of this report. RHB and/or its affiliates accepts no liability whatsoever for the actions of third parties in this respect.

The contents of this report are subject to copyright. Please refer to Restrictions on Distribution below for information regarding the distributors of this report. Recipients must not reproduce or disseminate any content or findings of this report without the express permission of RHB and the distributors.

The securities mentioned in this publication may not be eligible for sale in some states or countries or certain categories of investors. The recipient of this report should have regard to the laws of the recipient's place of domicile when contemplating transactions in the securities or other financial instruments referred to herein. The securities discussed in this report may not have been registered in such jurisdiction. Without prejudice to the foregoing, the recipient is to note that additional disclaimers, warnings or qualifications may apply based on geographical location of the person or entity receiving this report.

The term "RHB" shall denote, where appropriate, the relevant entity distributing or disseminating the report in the particular jurisdiction referenced below, or, in every other case, RHB Investment Bank Berhad and its affiliates, subsidiaries and related companies.

#### **RESTRICTIONS ON DISTRIBUTION**

#### Malaysia

This report is issued and distributed in Malaysia by RHB Investment Bank Berhad ("RHBIB"). The views and opinions in this report are our own as of the date hereof and is subject to change. If the Financial Services and Markets Act of the United Kingdom or the rules of the Financial Conduct Authority apply to a recipient, our obligations owed to such recipient therein are unaffected. RHBIB has no obligation to update its opinion or the information in this report.

#### Thailand

This report is issued and distributed in the Kingdom of Thailand by RHB Securities (Thailand) PCL, a licensed securities company that is authorised by the Ministry of Finance, regulated by the Securities and Exchange Commission of Thailand and is a



member of the Stock Exchange of Thailand. The Thai Institute of Directors Association has disclosed the Corporate Governance Report of Thai Listed Companies made pursuant to the policy of the Securities and Exchange Commission of Thailand. RHB Securities (Thailand) PCL does not endorse, confirm nor certify the result of the Corporate Governance Report of Thai Listed Companies.

This report is issued and distributed in Indonesia by PT RHB Sekuritas Indonesia. This research does not constitute an offering document and it should not be construed as an offer of securities in Indonesia. Any securities offered or sold, directly or indirectly, in Indonesia or to any Indonesian citizen or corporation (wherever located) or to any Indonesian resident in a manner which constitutes a public offering under Indonesian laws and regulations must comply with the prevailing Indonesian laws and regulations.

#### Singapore

This report is issued and distributed in Singapore by RHB Bank Berhad (through its Singapore branch) which is an exempt capital markets services entity and an exempt (through its Singapore branch) may distribute reports produced by its respective foreign entities, affiliates or other foreign research houses pursuant to an arrangement under Regulation 32C of the Financial Advisers Regulations. Where the report is distributed in Singapore to a person who is not an Accredited Investor, Expert Investor or an Institutional Investor, RHB Bank Berhad (through its Singapore branch) accepts legal responsibility for the contents of the report to such persons only to the extent required by law. Singapore recipients should contact RHB Bank Berhad (through its Singapore branch) in respect of any matter arising from or in connection with the report.

#### **United States**

This report was prepared by RHB is meant for distribution solely and directly to "major" U.S. institutional investors as defined under, and pursuant to, the requirements of Rule 15a-6 under the U.S. Securities and Exchange Act of 1934, as amended (the "Exchange Act") via a registered U.S. broker-dealer as appointed by RHB from time to time. Accordingly, any access to this report via Bursa Marketplace or any other Electronic Services Provider is not intended for any party other than "major" US institutional investors (via a registered U.S broker-dealer), nor shall be deemed as solicitation by RHB in any manner. RHB is not registered as a broker-dealer in the United States and currently has not appointed a U.S. broker-dealer. Additionally, RHB does not offer brokerage services to U.S. persons. Any order for the purchase or sale of all securities discussed herein must be placed with and through a registered U.S. broker-dealer as appointed by RHB from time to time as required by the Exchange Act Rule 15a-6. For avoidance of doubt, RHB reiterates that it has not appointed any U.S. broker-dealer during the issuance of this report. This report is confidential and not intended for distribution to, or use by, persons other than the recipient and its employees, agents and advisors, as applicable. Additionally, where research is distributed via Electronic Service Provider, the analysts whose names appear in this report are not registered or qualified as research analysts in the United States and are not associated persons of any registered U.S. broker-dealer as appointed by RHB from time to time and therefore may not be subject to any applicable restrictions under Financial Industry Regulatory Authority ("FINRA") rules on communications with a subject company, public appearances and personal trading. Investing in any non-U.S. securities or related financial instruments discussed in this research report may present certain risks. The securities of non-U.S. issuers may not be registered with, or be subject to the regulations of, the U.S. Securities and Exchange Commission. Information on non-U.S. securities or related financial instruments may be limited. Foreign companies may not be subject to audit and reporting standards and regulatory requirements comparable to those in the United States. The financial instruments discussed in this report may not be suitable for all investors. Transactions in foreign markets may be subject to regulations that differ from or offer less protection than those in the United States.

#### DISCLOSURE OF CONFLICTS OF INTEREST

RHB Investment Bank Berhad, its subsidiaries (including its regional offices) and associated companies, ("RHBIB Group") form a diversified financial group, undertaking various investment banking activities which include, amongst others, underwriting, securities trading, market making and corporate finance advisory.

As a result of the same, in the ordinary course of its business, any member of the RHBIB Group, may, from time to time, have business relationships with, hold any positions in the securities and/or capital market products (including but not limited to shares, warrants, and/or derivatives), trade or otherwise effect transactions for its own account or the account of its customers or perform and/or solicit investment, advisory or other services from any of the subject company(ies) covered in this research report.

While the RHBIB Group will ensure that there are sufficient information barriers and internal controls in place where necessary, to prevent/manage any conflicts of interest to ensure the independence of this report, investors should also be aware that such conflict of interest may exist in view of the investment banking activities undertaken by the RHBIB Group as mentioned above and should exercise their own judgement before making any investment decisions.

In Singapore, investment research activities are conducted under RHB Bank Berhad (through its Singapore branch), and the disclaimers above similarly apply.

#### Malavsia

Save as disclosed in the following link <u>RHB Research conflict disclosures - May 2023</u> and to the best of our knowledge, RHBIB hereby declares that:

- RHBIB does not have a financial interest in the securities or other capital market products of the subject company(ies) covered in this report. RHBIB is not a market maker in the securities or capital market products of the
- 2 subject company(ies) covered in this report.
- З. None of RHBIB's staff or associated person serve as a director or board member\* of the subject company(ies) covered in this report
- \*For the avoidance of doubt, the confirmation is only limited to the staff of research department
- 4. RHBIB did not receive compensation for investment banking or corporate finance services from the subject company in the past 12 months.
- RHBIB did not receive compensation or benefit (including gift and special cost arrangement e.g. company/issuer-sponsored and paid trip) in relation to the production of this report. 5

#### Thailand

Save as disclosed in the following link RHB Research conflict disclosures - May 2023

- RHB Securities (Thailand) PCL does not have a financial interest in the securities or other capital market products of the subject company(ies) covered in this report.
   RHB Securities (Thailand) PCL does not have a financial interest in the securities or other capital market products of the subject company(ies) covered in this report.
   RHB Securities (Thailand) PCL is not a market maker in the securities or capital
- market products of the subject company(ies) covered in this report.
- None of RHB Securities (Thailand) PCL's staff or associated person serve as a 3. director or board member is of the subject company(ies) covered in this report
- 1. \*For the avoidance of doubt, the confirmation is only limited to the staff of research department
- RHB Securities (Thailand) PCL did not receive compensation for investment 4. banking or corporate finance services from the subject company in the past 12 months.
- RHB Securities (Thailand) PCL did not receive compensation or benefit (including 5. gift and special cost arrangement e.g. company/issuer-sponsored and paid trip) in relation to the production of this report.

#### Indonesia

Save as disclosed in the following link RHB Research conflict disclosures - May 2023

- and to the best of our knowledge, PT RHB Sekuritas Indonesia hereby declares that: PT RHB Sekuritas Indonesia and its investment analysts, does not have any interest in the securities of the subject company(ies) covered in this report. For the avoidance of doubt, interest in securities include the following:
  - a) Holding directly or indirectly, individually or jointly own/hold securities or entitled for dividends, interest or proceeds from the sale or exercise of the subject company's securities covered in this report\*; Being bound by an agreement to purchase securities or has the right to
  - b) transfer the securities or has the right to pre subscribe the securities\*
  - Being bound or required to buy the remaining securities that are not c) subscribed/placed out pursuant to an Initial Public Offering\*.
  - d) Managing or jointly with other parties managing such parties as referred to in (a), (b) or (c) above.
- PT RHB Sekuritas Indonesia is not a market maker in the securities or capital 2. market products of the subject company(ies) covered in this report. None of PT RHB Sekuritas Indonesia's staff\*\* or associated person serve as a
- 3 director or board member\* of the subject company(ies) covered in this report.
- 4. PT RHB Sekuritas Indonesia did not receive compensation for investment banking or corporate finance services from the subject company in the past 12 months.
- 5. PT RHB Sekuritas Indonesia\*\* did not receive compensation or benefit (including gift and special cost arrangement e.g. company/issuer-sponsored and paid trip) in relation to the production of this report: Notes:

\*The overall disclosure is limited to information pertaining to PT RHB Sekuritas Indonesia only.

\*The disclosure is limited to Research staff of PT RHB Sekuritas Indonesia only.

#### Singapore

Save as disclosed in the following link RHB Research conflict disclosures - May 2023 and to the best of our knowledge, the Singapore Research department of RHB Bank Berhad (through its Singapore branch) hereby declares that:

- RHB Bank Berhad, its subsidiaries and/or associated companies do not make a 1. market in any issuer covered by the Singapore research analysts in this report.
- RHB Bank Berhad, its subsidiaries and/or its associated companies and its 2. analysts do not have a financial interest (including a shareholding of 1% or more) in the issuer covered by the Singapore research analysts in this report.
- 3. RHB Bank Berhad's Singapore research staff or connected persons do not serve on the board or trustee positions of the issuer covered by the Singapore research analysts in this report.
- RHB Bank Berhad, its subsidiaries and/or its associated companies do not have 4. and have not within the last 12 months had any corporate finance advisory relationship with the issuer covered by the Singapore research analysts in this report or any other relationship that may create a potential conflict of interest.
- 5. RHB Bank Berhad's Singapore research analysts, or person associated or connected to it do not have any interest in the acquisition or disposal of, the securities, specified securities based derivatives contracts or units in a collective investment scheme covered by the Singapore research analysts in this report.
- RHB Bank Berhad's Singapore research analysts do not receive any 6. compensation or benefit in connection with the production of this research report or recommendation on the issuer covered by the Singapore research analysits.

#### Analyst Certification

The analyst(s) who prepared this report, and their associates hereby, certify that:



(1) they do not have any financial interest in the securities or other capital market products of the subject companies mentioned in this report, except for:

Analyst	Company
-	-

(2) no part of his or her compensation was, is or will be directly or indirectly related to the specific recommendations or views expressed in this report.



#### **KUALA LUMPUR**

RHB Investment Bank Bhd Level 3A, Tower One, RHB Centre Jalan Tun Razak Kuala Lumpur 50400 Malaysia Tel : +603 9280 8888 Fax : +603 9200 2216

#### BANGKOK

RHB Securities (Thailand) PCL 10th Floor, Sathorn Square Office Tower 98, North Sathorn Road, Silom Bangrak, Bangkok 10500 Thailand Tel: +66 2088 9999 Fax :+66 2088 9799

#### JAKARTA

PT RHB Sekuritas Indonesia Revenue Tower, 11th Floor, District 8 - SCBD JI. Jendral Sudirman Kav 52-53 Jakarta 12190 Indonesia Tel : +6221 509 39 888 Fax : +6221 509 39 777

#### SINGAPORE

#### RHB Bank Berhad (Singapore branch)

90 Cecil Street #04-00 RHB Bank Building Singapore 069531 Fax: +65 6509 0470

