RHB Small Cap Asean Research

23 November 2022

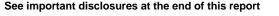
Sunway Construction (SCGB MK)

Continues To Chart Growth; Keep BUY

- Still BUY and MYR1.93 TP, 35% upside and c.5% FY23F yield. Sunway Construction's 9M22 core net profit met our and Street expectations accounting for 72% and 76% of full year projections. Its listed parent should continue to support earnings visibility whereby 49% of its outstanding orderbook comes from internal building contracts. This is in addition to its diverse portfolio of jobs comprising overseas highways in India, solar energy infrastructure and various purpose-built buildings.
- **Results review.** SCGB reported a stronger 3Q22 core net profit of MYR26.9m, which was 12% YoY higher, underpinned by the 73% YoY expansion in revenue to reach MYR469.3m (3Q21: MYR272m). In terms of PBT, the construction segment reported a 30% YoY growth amid normalisation of works to full capacity. Meanwhile, its precast segment recorded 3Q22 PBT of MYR2.6m compared to a loss-before-tax of MYR2.4m in 3Q21 as the pre-cast plants in Johor were affected by the MCO and only recommenced operations towards end-Sep 2021. Cumulatively, the group recorded 9M22 core net profit of MYR100.2m (+94% YoY), translating into a core net margin of 6.1% (9M21: 4.7%).
- **Prospects.** SCGB's construction orderbook stood at MYR4.1bn as at end-3Q22 (end-2Q22: MYR4.2bn). New YTD job wins currently stand at MYR881m (vs our FY22 job replenishment target of MYR1.5bn). Despite the highly possible delay of the award for Mass Rapid Transit 3 (MRT3) civil work packages to 1Q23 (from 4Q22), we believe that our FY22F replenishment target of MYR1.5bn could likely be met. This is backed by the group's MYR17.7bn active tender book size which includes factories and data centres, amongst others. Moreover, its listed parent should continue to support earnings visibility whereby c.40% of the total new job wins in FY22 thus far were internal. Its Integrated Construction and Prefabrication Hub (ICPH) plant in Singapore is likely to begin operations in early FY23 – expanding the precast product range to include large panel slabs, precast walls and tunnels from just mainly prefab bathroom units.
- Forecasts and valuation. We make no changes to our earnings forecasts as results were within expectations. Our valuation target P/E of 15.5x, which is pegged to our FY23F EPS, remains unchanged. The valuation target is above the KLCON Index's 5-year mean of 12x – to reflect SCGB's commendable orderbook/revenue cover of c.2.3x, backed by a robust balance sheet with a net cash position. All in, our TP of MYR1.93 remains unchanged after imputing a 4% premium to our intrinsic valuation based on our proprietary ESG scoring methodology. Valuation appears undemanding as the stock is trading at 12.2x FY23F P/E, or -1.5SD from its 5-year mean.
- Key risks include project delays and prolonged period of high material costs.

| Forecasts and Valuation | Dec-20 | Dec-21 | Dec-22F | Dec-23F | Dec-24F |
|---------------------------------|--------|--------|---------|---------|---------|
| Total turnover (MYRm) | 1,553 | 1,729 | 2,354 | 2,737 | 2,687 |
| Recurring net profit (MYRm) | 92 | 110 | 141 | 151 | 154 |
| Recurring net profit growth (%) | (31.6) | 19.9 | 27.7 | 7.4 | 1.8 |
| Recurring P/E (x) | 20.10 | 16.76 | 13.13 | 12.23 | 12.01 |
| P/B (x) | 2.9 | 2.6 | 2.4 | 2.3 | 2.1 |
| P/CF (x) | 8.78 | 15.51 | 22.30 | 9.05 | 9.79 |
| Dividend Yield (%) | 2.8 | 3.7 | 4.6 | 4.9 | 5.0 |
| EV/EBITDA (x) | 11.84 | 7.76 | 5.85 | 5.11 | 5.21 |
| Return on average equity (%) | 11.6 | 17.2 | 19.4 | 19.3 | 18.2 |
| Net debt to equity (%) | 16.7 | 21.1 | 32.4 | 20.2 | 11.8 |

Source: Company data, RHB



Market Dateline / PP 19489/05/2019 (035080)

Construction & Engineering | Construction

Buy (Maintained)

| Target Price (Return): | MYR1.93 (+35%) |
|------------------------------|-------------------|
| Price (Market Cap): | MYR1.43 (USD403m) |
| ESG score: | 3.20 (out of 4) |
| Avg Daily Turnover (MYR/USD) | 0.21m/0.05m |

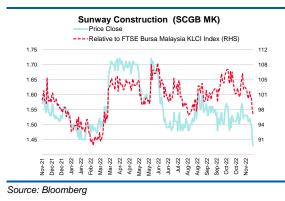
Analyst

Adam Bin Mohamed Rahim +603 9280 8682 adam.mohamed.rahim@rhbgroup.com



Share Performance (%)

| | YTD | 1m | 3m | 6m | 12m |
|-----------------|------------------------|-------|-------|--------|-------|
| Absolute | (8.3) | (5.3) | (8.9) | (10.6) | (8.9) |
| Relative | (0.2) | (4.9) | (5.8) | (3.6) | (3.3) |
| 52-wk Price low | k Price low/high (MYR) | | | | |



Overall ESG Score: 3.20 (out of 4)

E: EXCELLENT

Implemented rooftop solar panels at its Sunway Precast Industries plant at Senai, Johor, to reduce the carbon emissions of site operations. With this, 98.6MWh of energy can be consumed via solar generation at this Senai plant, avoiding 57.7 tonnes of carbon emissions. In FY21, the group guided that its carbon emission intensity per unit revenue has declined from 98 tonnes carbon dioxide/MYRm.

S: GOOD

The group ensures the safety and health of all its employees, and public areas surrounding the construction sites, via various training and safety programmes. Apart from up-to-standard health & safety policies, we see active community engagement and efforts to uplift employee relations.

G: EXCELLENT

57% of its board members are independent, with full disclosure on director remuneration, including salaries and bonuses. The group has an in-house investor relations team. Accessibility to investor relations is excellent, and the team mostly helps to deal with investor queries.

Note:

Small cap stocks are defined as companies with a market capitalisation of less than USD0.5bn.



We value the company based on FY23F P/E of 15.5x. Sunway Construction's minimal net debt position allows

it to gear up for more jobs moving forward.

Sunway Construction's earnings are backed by: i. An outstanding order backlog of MYR4.1bn, which would keep the firm busy for the next two

ii. Recurring orders from its parent company.

ii. Prolonged period of high material costs.

Sunway Construction is one of the largest construction companies in Malaysia. Apart from civil & infrastructure construction services, the company also provides the more specialised: i) Foundation & geotechnical engineering services, ii) mechanical, electrical & plumbing (MEP) services. In addition, it runs a highly

profitable precast concrete product manufacturing operation in Malaysia and Singapore. Aside from fulfilling local requirements, it also largely supplies hose concrete products for Housing & Development Board

(HDB) projects in the island republic.

Financial Exhibits

Construction & Engineering **Sunway Construction**

Asia Malaysia

SCGB MK Buy

Valuation basis

Key drivers

Key risks

i.

years;

Company Profile

Project delays;

Malaysia Results Review

Construction & Engineering | Construction

| Financial summary (MYR) | Dec-20 | Dec-21 | Dec-22F | Dec-23F | Dec-24F |
|-------------------------------------|--------|--------|---------|---------|---------|
| Recurring EPS | 0.07 | 0.09 | 0.11 | 0.12 | 0.12 |
| DPS | 0.04 | 0.05 | 0.07 | 0.07 | 0.07 |
| BVPS | 0.49 | 0.54 | 0.58 | 0.63 | 0.68 |
| Return on average equity (%) | 11.6 | 17.2 | 19.4 | 19.3 | 18.2 |
| Valuation metrics | Dec-20 | Dec-21 | Dec-22F | Dec-23F | Dec-24F |
| Recurring P/E (x) | 20.10 | 16.76 | 13.13 | 12.23 | 12.01 |
| P/B (x) | 2.9 | 2.6 | 2.4 | 2.3 | 2.1 |
| FCF Yield (%) | 11.2 | 4.6 | 1.5 | 8.1 | 7.2 |
| Dividend Yield (%) | 2.8 | 3.7 | 4.6 | 4.9 | 5.0 |
| EV/EBITDA (x) | 11.84 | 7.76 | 5.85 | 5.11 | 5.21 |
| EV/EBIT (x) | 16.21 | 9.28 | 7.64 | 6.73 | 6.56 |
| Income statement (MYRm) | Dec-20 | Dec-21 | Dec-22F | Dec-23F | Dec-24F |
| Total turnover | 1,553 | 1,729 | 2,354 | 2,737 | 2,687 |
| Gross profit | 270 | 358 | 416 | 463 | 491 |
| EBITDA | 124 | 167 | 234 | 254 | 238 |
| Depreciation and amortisation | (33) | (27) | (55) | (61) | (49) |
| Operating profit | 91 | 139 | 179 | 193 | 189 |
| Net interest | 1 | (0) | (8) | (8) | (7) |
| Pre-tax profit | 102 | 155 | 177 | 190 | 191 |
| Taxation | (28) | (41) | (36) | (39) | (37) |
| Reported net profit | 73 | 115 | 141 | 151 | 154 |
| Recurring net profit | 92 | 110 | 141 | 151 | 154 |
| Cash flow (MYRm) | Dec-20 | Dec-21 | Dec-22F | Dec-23F | Dec-24F |
| Change in working capital | 104 | (36) | (113) | (8) | (14) |
| Cash flow from operations | 211 | 119 | 83 | 204 | 189 |
| Capex | (3) | (35) | (55) | (55) | (55) |
| Cash flow from investing activities | (173) | | | (55) | (54) |
| Dividends paid | (62) | (52) | (84) | (91) | (92) |
| Cash flow from financing activities | (147) | (122) | (10) | (16) | (18) |
| Cash at beginning of period | 615 | 200 | 99 | 78 | 211 |
| Net change in cash | (110) | (177) | 18 | 133 | 117 |
| Ending balance cash | 505 | 23 | 117 | 211 | 328 |
| Balance sheet (MYRm) | Dec-20 | Dec-21 | Dec-22F | Dec-23F | Dec-24F |
| Total cash and equivalents | 200 | 99 | 78 | 211 | 328 |
| Tangible fixed assets | 107 | 130 | 130 | 124 | 130 |
| Total investments | 489 | 724 | 724 | 724 | 724 |
| Total assets | 1,906 | 1,869 | 1,997 | 2,251 | 2,335 |
| Short-term debt | 234 | 93 | 143 | 193 | 243 |
| Total long-term debt | 73 | 158 | 163 | 173 | 183 |
| Total liabilities | 1,267 | 1,153 | 1,296 | 1,489 | 1,512 |
| Total equity | 639 | 717 | 701 | 761 | 823 |
| Total liabilities & equity | 1,906 | 1,869 | 1,997 | 2,251 | 2,335 |
| Key metrics | Dec-20 | Dec-21 | Dec-22F | Dec-23F | Dec-24F |
| Revenue growth (%) | (12.2) | 11.4 | 36.1 | 16.3 | (1.8) |
| Recurrent EPS growth (%) | (31.6) | 19.9 | 27.7 | 7.4 | 1.8 |
| Gross margin (%) | 17.4 | 20.7 | 17.7 | 16.9 | 18.3 |
| Operating EBITDA margin (%) | 8.0 | 9.6 | 9.9 | 9.3 | 8.9 |
| Net profit margin (%) | 4.7 | 6.6 | 6.0 | 5.5 | 5.7 |
| Dividend payout ratio (%) | 70.9 | 58.9 | 60.0 | 60.0 | 60.0 |
| | | 50.0 | 00.0 | 50.0 | 00.0 |
| Capex/sales (%) | 0.2 | 2.0 | 2.3 | 2.0 | 2.0 |

Small Cap Asean Research

Source: Company data, RHB

| See important disclosures at the end of this report |
|---|
| Market Dateline / PP 19489/05/2019 (035080) |



Small Cap Asean Research

Construction & Engineering | Construction

Results At a Glance

Figure 1: SCGB's results review

| FYE Dec (MYRm) | 3Q21 | 2Q22 | 3Q22 | QoQ (%) | YoY (%) | 9M21 | 9M22 | YoY (%) | Comments |
|------------------------|--------|--------|--------|---------|---------|---------|---------|---------|--|
| Revenue | 272.1 | 557.9 | 469.3 | (15.9) | 72.5 | 1,102.5 | 1,651.8 | 49.8 | Better progress billings due to normalisation to full work capacity |
| EBIT | 26.1 | 36.3 | 32.7 | (10.0) | 25.2 | 50.8 | 111.5 | 119.3 | normalisation to fair work capacity |
| EBIT margin (%) | 9.6 | 6.5 | 7.0 | | | 4.6 | 6.7 | | |
| Interest expense | (0.9) | (3.2) | (3.2) | 1.4 | 249.5 | (3.5) | (7.6) | 115.7 | |
| Interest income | 1.0 | 3.2 | 4.1 | 28.1 | 315.7 | 3.1 | 9.5 | 204.6 | |
| JV/Associates | 2.4 | 0.6 | (0.1) | (120.5) | (105.5) | 7.1 | 3.7 | (48.3) | |
| EI/Others | 4.7 | 6.1 | 4.2 | (30.3) | (10.8) | 3.7 | 10.7 | 188.0 | Impairment of receivables |
| Pretax profit | 24.5 | 43.0 | 37.6 | (12.5) | 53.6 | 61.2 | 127.8 | 108.6 | |
| Pretax margin (%) | 9.0 | 7.7 | 8.0 | | | 5.6 | 7.7 | | |
| Тах | (5.0) | (9.3) | (13.6) | 46.0 | 175.1 | (15.5) | (34.5) | 123.0 | |
| Effective tax rate (%) | (22.4) | (22.1) | (36.2) | | | (28.6) | (27.8) | | |
| Minority interest | (0.2) | (1.3) | (1.2) | (6.5) | 457.8 | 2.1 | (3.7) | (275.9) | |
| Net profit | 19.3 | 32.3 | 22.7 | (29.7) | 17.7 | 47.9 | 89.5 | 87.1 | |
| Core profit | 24.0 | 38.4 | 26.9 | (29.8) | 12.1 | 51.6 | 100.2 | 94.3 | Within expectations |
| Core net margin (%) | 8.8 | 6.9 | 5.7 | | | 4.7 | 6.1 | | |

Source: Company data, RHB

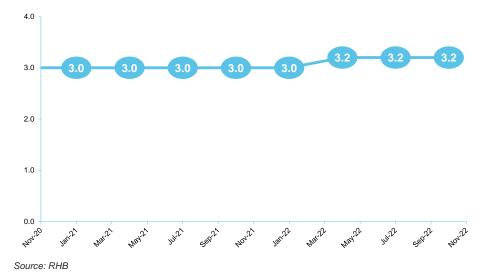
Recommendation Chart



Date Recommendation Target Price Price 2022-11-02 Buy 1.93 1.57 2022-08-24 Buy 1.93 1.56 1.93 2022-07-21 Buy 1.50 1.93 2022-05-26 Buy 1.57 1.93 2022-04-26 Buy 1.69 1.74 2022-02-24 Buy 1.47 1.81 2021-11-19 Buy 1.55 1.81 2021-08-20 Buy 1.61 2021-08-11 Buy 1.81 1.58 2021-06-29 Buy 1.94 1.64 2021-05-21 Buy 2.03 1.63 2021-04-22 Buy 2.18 1.80 2021-02-24 Buy 2.18 1.66 2020-11-19 Buy 2.09 1.83 2020-10-29 Buy 2.09 1.81

Source: RHB, Bloomberg

ESG Rating History



See important disclosures at the end of this report Market Dateline / PP 19489/05/2019 (035080)



RHB Guide to Investment Ratings

| Buy: | Share price may exceed 10% over the next 12 months |
|--------------|--|
| Trading Buy: | Share price may exceed 15% over the next 3 months, however longer- |
| | term outlook remains uncertain |
| Neutral: | Share price may fall within the range of +/- 10% over the next |
| | 12 months |
| Take Profit: | Target price has been attained. Look to accumulate at lower levels |
| Sell: | Share price may fall by more than 10% over the next 12 months |
| Not Rated: | Stock is not within regular research coverage |

Investment Research Disclaimers

RHB has issued this report for information purposes only. This report is intended for circulation amongst RHB and its affiliates' clients generally or such persons as may be deemed eligible by RHB to receive this report and does not have regard to the specific investment objectives, financial situation and the particular needs of any specific person who may receive this report. This report is not intended, and should not under any circumstances be construed as, an offer or a solicitation of an offer to buy or sell the securities referred to herein or any related financial instruments.

This report may further consist of, whether in whole or in part, summaries, research, compilations, extracts or analysis that has been prepared by RHB's strategic, joint venture and/or business partners. No representation or warranty (express or implied) is given as to the accuracy or completeness of such information and accordingly investors should make their own informed decisions before relying on the same.

This report is not directed to, or intended for distribution to or use by, any person or entity who is a citizen or resident of or located in any locality, state, country or other jurisdiction where such distribution, publication, availability or use would be contrary to the applicable laws or regulations. By accepting this report, the recipient hereof (i) represents and warrants that it is lawfully able to receive this document under the laws and regulations of the jurisdiction in which it is located or other applicable laws and (ii) acknowledges and agrees to be bound by the limitations contained herein. Any failure to comply with these limitations may constitute a violation of applicable laws.

All the information contained herein is based upon publicly available information and has been obtained from sources that RHB believes to be reliable and correct at the time of issue of this report. However, such sources have not been independently verified by RHB and/or its affiliates and this report does not purport to contain all information that a prospective investor may require. The opinions expressed herein are RHB's present opinions only and are subject to change without prior notice. RHB is not under any obligation to update or keep current the information and opinions expressed herein or to provide the recipient with access to any additional information. Consequently, RHB does not guarantee, represent or warrant, expressly or impliedly, as to the adequacy, accuracy, reliability, fairness or completeness of the information and opinion contained in this report. Neither RHB (including its officers, directors, associates, connected parties, and/or employees) nor does any of its agents accept any liability for any direct, indirect or consequential losses, loss of profits and/or damages that may arise from the use or reliance of this research report and/or further communications given in relation to this report. Any such responsibility or liability is hereby expressly disclaimed.

Whilst every effort is made to ensure that statement of facts made in this report are accurate, all estimates, projections, forecasts, expressions of opinion and other subjective judgments contained in this report are based on assumptions considered to be reasonable and must not be construed as a representation that the matters referred to therein will occur. Different assumptions by RHB or any other source may yield substantially different results and recommendations contained on one type of research product may differ from recommendations contained in other types of research. The performance of currencies may affect the value of, or income from, the securities or any other financial instruments referenced in this report. Holders of depositary receipts backed by the securities discussed in this report assume currency risk. Past performance is not a guide to future performance. Income from investments may fluctuate. The price or value of the investments to which this report relates, either directly or indirectly, may fall or rise against the interest of investors.

This report may contain comments, estimates, projections, forecasts and expressions of opinion relating to macroeconomic research published by RHB economists of which should not be considered as investment ratings/advice and/or a recommendation by such economists on any securities discussed in this report.

This report does not purport to be comprehensive or to contain all the information that a prospective investor may need in order to make an investment decision. The recipient of this report is making its own independent assessment and decisions regarding any securities or financial instruments referenced herein. Any investment discussed or recommended in this report may be unsuitable for an investor depending on the investor's specific investment objectives and financial position. The material in this report is general information intended for recipients who understand the risks of investing in financial instruments. This report does not take into account whether an investment or course of action and any associated risks are suitable for the recipient. Any recommendations contained in this report must therefore not be relied upon as investment advice based on the recipient's personal circumstances. Investors should make their own independent evaluation of the information contained herein, consider their own financial, business, legal, tax and other advice regarding the appropriateness of investing in any securities or the investment strategies discussed or recommended in this report.

This report may contain forward-looking statements which are often but not always identified by the use of words such as "believe", "estimate", "intend" and "expect" and statements that an event or result "may", "will" or "might" occur or be achieved and other similar expressions. Such forward-looking statements are based on assumptions made and information currently available to RHB and are subject to known and unknown risks, uncertainties and other factors which may cause the actual results, performance or achievement to be materially different from any future results, performance or achievement, expressed or implied by such forward-looking statements. Caution should be taken with respect to such statements and recipients of this report should not place undue reliance on any such forward-looking statements, whether as a result of new information, future events or circumstances after the date of this publication or to reflect the occurrence of unanticipated events.

The use of any website to access this report electronically is done at the recipient's own risk, and it is the recipient's sole responsibility to take precautions to ensure that it is free from viruses or other items of a destructive nature. This report may also provide the addresses of, or contain hyperlinks to, websites. RHB takes no responsibility for the content contained therein. Such addresses or hyperlinks (including addresses or hyperlinks to RHB own website material) are provided solely for the recipient's convenience. The information and the content of the linked site do not in any way form part of this report. Accessing such website or following such link through the report or RHB website shall be at the recipient's own risk.

This report may contain information obtained from third parties. Third party content providers do not guarantee the accuracy, completeness, timeliness or availability of any information and are not responsible for any errors or omissions (negligent or otherwise), regardless of the cause, or for the results obtained from the use of such content. Third party content providers give no express or implied warranties, including, but not limited to, any warranties of merchantability or fitness for a particular purpose or use. Third party content providers shall not be liable for any direct, indirect, incidental, exemplary, compensatory, punitive, special or consequential damages, costs, expenses, legal fees, or losses (including lost income or profits and opportunity costs) in connection with any use of their content.

The research analysts responsible for the production of this report hereby certifies that the views expressed herein accurately and exclusively reflect his or her personal views and opinions about any and all of the issuers or securities analysed in this report and were prepared independently and autonomously. The research analysts that authored this report are precluded by RHB in all circumstances from trading in the securities or other financial instruments referenced in the report, or from having an interest in the company(ies) that they cover.

The contents of this report is strictly confidential and may not be copied, reproduced, published, distributed, transmitted or passed, in whole or in part, to any other person without the prior express written consent of RHB and/or its affiliates. This report has been delivered to RHB and its affiliates' clients for information purposes only and upon the express understanding that such parties will use it only for the purposes set forth above. By electing to view or accepting a copy of this report, the recipients have agreed that they will not print, copy, videotape, record, hyperlink, download, or otherwise attempt to reproduce or re-transmit (in any form including hard copy or electronic distribution format) the contents of this report. RHB and/or its affiliates accepts no liability whatsoever for the actions of third parties in this respect.

The contents of this report are subject to copyright. Please refer to Restrictions on Distribution below for information regarding the distributors of this report. Recipients must not reproduce or disseminate any content or findings of this report without the express permission of RHB and the distributors.

The securities mentioned in this publication may not be eligible for sale in some states or countries or certain categories of investors. The recipient of this report should have regard to the laws of the recipient's place of domicile when contemplating transactions in the securities or other financial instruments referred to herein. The securities discussed in this report may not have been registered in such jurisdiction. Without prejudice to the foregoing, the recipient is to note that additional disclaimers, warnings or qualifications may apply based on geographical location of the person or entity receiving this report.

The term "RHB" shall denote, where appropriate, the relevant entity distributing or disseminating the report in the particular jurisdiction referenced below, or, in every other case, RHB Investment Bank Berhad and its affiliates, subsidiaries and related companies.

RESTRICTIONS ON DISTRIBUTION

Malaysia

This report is issued and distributed in Malaysia by RHB Investment Bank Berhad ("RHBIB"). The views and opinions in this report are our own as of the date hereof and is subject to change. If the Financial Services and Markets Act of the United Kingdom or the rules of the Financial Conduct Authority apply to a recipient, our obligations owed to such recipient therein are unaffected. RHBIB has no obligation to update its opinion or the information in this report.

Thailand

This report is issued and distributed in the Kingdom of Thailand by RHB Securities (Thailand) PCL, a licensed securities company that is authorised by the Ministry of Finance, regulated by the Securities and Exchange Commission of Thailand and is a



member of the Stock Exchange of Thailand. The Thai Institute of Directors Association has disclosed the Corporate Governance Report of Thai Listed Companies made pursuant to the policy of the Securities and Exchange Commission of Thailand. RHB Securities (Thailand) PCL does not endorse, confirm nor certify the result of the Corporate Governance Report of Thai Listed Companies.

This report is issued and distributed in Indonesia by PT RHB Sekuritas Indonesia. This research does not constitute an offering document and it should not be construed as an offer of securities in Indonesia. Any securities offered or sold, directly or indirectly, in Indonesia or to any Indonesian citizen or corporation (wherever located) or to any Indonesian resident in a manner which constitutes a public offering under Indonesian laws and regulations must comply with the prevailing Indonesian laws and regulations.

Singapore

This report is issued and distributed in Singapore by RHB Bank Berhad (through its Singapore branch) which is an exempt capital markets services entity and an exempt financial adviser regulated by the Monetary Authority of Singapore. RHB Bank Berhad (through its Singapore branch) may distribute reports produced by its respective foreign entities, affiliates or other foreign research houses pursuant to an arrangement under Regulation 32C of the Financial Advisers Regulations. Where the report is distributed in Singapore to a person who is not an Accredited Investor, Expert Investor or an Institutional Investor, RHB Bank Berhad (through its Singapore branch) accepts legal responsibility for the contents of the report to such persons only to the extent required by law. Singapore recipients should contact RHB Bank Berhad (through its Singapore branch) in respect of any matter arising from or in connection with the report.

United States

This report was prepared by RHB is meant for distribution solely and directly to "major" U.S. institutional investors as defined under, and pursuant to, the requirements of Rule 15a-6 under the U.S. Securities and Exchange Act of 1934, as amended (the "Exchange Act") via a registered U.S. broker-dealer as appointed by RHB from time to time. Accordingly, any access to this report via Bursa Marketplace or any other Electronic Services Provider is not intended for any party other than "major" US institutional investors (via a registered U.S broker-dealer), nor shall be deemed as solicitation by RHB in any manner. RHB is not registered as a broker-dealer in the United States and currently has not appointed a U.S. broker-dealer. Additionally, RHB does not offer brokerage services to U.S. persons. Any order for the purchase or sale of all securities discussed herein must be placed with and through a registered U.S. broker-dealer as appointed by RHB from time to time as required by the Exchange Act Rule 15a-6. For avoidance of doubt, RHB reiterates that it has not appointed any U.S. broker-dealer during the issuance of this report. This report is confidential and not intended for distribution to, or use by, persons other than the recipient and its employees, agents and advisors, as applicable. Additionally, where research is distributed via Electronic Service Provider, the analysts whose names appear in this report are not registered or qualified as research analysts in the United States and are not associated persons of any registered U.S. broker-dealer as appointed by RHB from time to time and therefore may not be subject to any applicable restrictions under Financial Industry Regulatory Authority ("FINRA") rules on communications with a subject company, public appearances and personal trading. Investing in any non-U.S. securities or related financial instruments discussed in this research report may present certain risks. The securities of non-U.S. issuers may not be registered with, or be subject to the regulations of, the U.S. Securities and Exchange Commission. Information on non-U.S. securities or related financial instruments may be limited. Foreign companies may not be subject to audit and reporting standards and regulatory requirements comparable to those in the United States. The financial instruments discussed in this report may not be suitable for all investors. Transactions in foreign markets may be subject to regulations that differ from or offer less protection than those in the United States.

DISCLOSURE OF CONFLICTS OF INTEREST

RHB Investment Bank Berhad, its subsidiaries (including its regional offices) and associated companies, ("RHBIB Group") form a diversified financial group, undertaking various investment banking activities which include, amongst others, underwriting, securities trading, market making and corporate finance advisory.

As a result of the same, in the ordinary course of its business, any member of the RHBIB Group, may, from time to time, have business relationships with, hold any positions in the securities and/or capital market products (including but not limited to shares, warrants, and/or derivatives), trade or otherwise effect transactions for its own account or the account of its customers or perform and/or solicit investment, advisory or other services from any of the subject company(ies) covered in this research report.

While the RHBIB Group will ensure that there are sufficient information barriers and internal controls in place where necessary, to prevent/manage any conflicts of interest to ensure the independence of this report, investors should also be aware that such conflict of interest may exist in view of the investment banking activities undertaken by the RHBIB Group as mentioned above and should exercise their own judgement before making any investment decisions.

In Singapore, investment research activities are conducted under RHB Bank Berhad (through its Singapore branch), and the disclaimers above similarly apply.

Malavsia

Save as disclosed in the following link <u>RHB Research conflict disclosures – Nov 2022</u> and to the best of our knowledge, RHBIB hereby declares that:

- RHBIB does not have a financial interest in the securities or other capital market products of the subject company(ies) covered in this report. RHBIB is not a market maker in the securities or capital market products of the
- 2 subject company(ies) covered in this report.
- З. None of RHBIB's staff or associated person serve as a director or board member* of the subject company(ies) covered in this report
- *For the avoidance of doubt, the confirmation is only limited to the staff of research department
- 4. RHBIB did not receive compensation for investment banking or corporate finance services from the subject company in the past 12 months.
- RHBIB did not receive compensation or benefit (including gift and special cost arrangement e.g. company/issuer-sponsored and paid trip) in relation to the production of this report. 5

Thailand

- Save as disclosed in the following link <u>RHB Research conflict disclosures Nov 2022</u> and to the best of our knowledge, RHB Securities (Thailand) PCL hereby declares that:
 RHB Securities (Thailand) PCL does not have a financial interest in the securities or other capital market products of the subject company(ies) covered in this report.
 RHB Securities (Thailand) PCL is not a market maker in the securities or capital for the subject company (ies) covered in this report.
- market products of the subject company(ies) covered in this report. None of RHB Securities (Thailand) PCL's staff or associated person serve as a 3.
- director or board member to f the subject company(ies) covered in this report 1.
- *For the avoidance of doubt, the confirmation is only limited to the staff of research department
- RHB Securities (Thailand) PCL did not receive compensation for investment banking or corporate finance services from the subject company in the past 12 4. months.
- RHB Securities (Thailand) PCL did not receive compensation or benefit (including 5. gift and special cost arrangement e.g. company/issuer-sponsored and paid trip) in relation to the production of this report.

Indonesia

Save as disclosed in the following link <u>RHB Research conflict disclosures – Nov 2022</u> and to the best of our knowledge, PT RHB Sekuritas Indonesia hereby declares that:

- PT RHB Sekuritas Indonesia and its investment analysts, does not have any interest in the securities of the subject company(ies) covered in this report. For the avoidance of doubt, interest in securities include the following:
 - a) Holding directly or indirectly, individually or jointly own/hold securities or entitled for dividends, interest or proceeds from the sale or exercise of the subject company's securities covered in this report*; Being bound by an agreement to purchase securities or has the right to
 - b) transfer the securities or has the right to pre subscribe the securities*
 - Being bound or required to buy the remaining securities that are not c) subscribed/placed out pursuant to an Initial Public Offering*.
 - d) Managing or jointly with other parties managing such parties as referred to in (a), (b) or (c) above.
- PT RHB Sekuritas Indonesia is not a market maker in the securities or capital 2. market products of the subject company(ies) covered in this report. None of PT RHB Sekuritas Indonesia's staff** or associated person serve as a
- 3 director or board member* of the subject company(ies) covered in this report.
- 4. PT RHB Sekuritas Indonesia did not receive compensation for investment banking or corporate finance services from the subject company in the past 12 months.
- 5. PT RHB Sekuritas Indonesia** did not receive compensation or benefit (including gift and special cost arrangement e.g. company/issuer-sponsored and paid trip) in relation to the production of this report: Notes:

*The overall disclosure is limited to information pertaining to PT RHB Sekuritas Indonesia only.

*The disclosure is limited to Research staff of PT RHB Sekuritas Indonesia only.

Singapore

Save as disclosed in the following link <u>RHB Research conflict disclosures – Nov 2022</u> and to the best of our knowledge, the Singapore Research department of RHB Bank Berhad (through its Singapore branch) hereby declares that:

- RHB Bank Berhad, its subsidiaries and/or associated companies do not make a 1. market in any issuer covered by the Singapore research analysts in this report. RHB Bank Berhad, its subsidiaries and/or its associated companies and its 2.
- analysts do not have a financial interest (including a shareholding of 1% or more) in the issuer covered by the Singapore research analysts in this report.
- 3. RHB Bank Berhad's Singapore research staff or connected persons do not serve on the board or trustee positions of the issuer covered by the Singapore research analysts in this report.
- RHB Bank Berhad, its subsidiaries and/or its associated companies do not have 4. and have not within the last 12 months had any corporate finance advisory relationship with the issuer covered by the Singapore research analysts in this report or any other relationship that may create a potential conflict of interest.
- 5. RHB Bank Berhad's Singapore research analysts, or person associated or connected to it do not have any interest in the acquisition or disposal of, the securities, specified securities based derivatives contracts or units in a collective investment scheme covered by the Singapore research analysts in this report.
- RHB Bank Berhad's Singapore research analysts do not receive any 6. compensation or benefit in connection with the production of this research report or recommendation on the issuer covered by the Singapore research analysits.

Analyst Certification

The analyst(s) who prepared this report, and their associates hereby, certify that:



(1) they do not have any financial interest in the securities or other capital market products of the subject companies mentioned in this report, except for:

| Analyst | Company |
|---------|---------|
| - | - |

(2) no part of his or her compensation was, is or will be directly or indirectly related to the specific recommendations or views expressed in this report.



KUALA LUMPUR

RHB Investment Bank Bhd Level 3A, Tower One, RHB Centre Jalan Tun Razak Kuala Lumpur 50400 Malaysia Tel : +603 9280 8888 Fax : +603 9200 2216

BANGKOK

RHB Securities (Thailand) PCL 10th Floor, Sathorn Square Office Tower 98, North Sathorn Road, Silom Bangrak, Bangkok 10500 Thailand Tel: +66 2088 9999 Fax :+66 2088 9799

JAKARTA

PT RHB Sekuritas Indonesia Revenue Tower, 11th Floor, District 8 - SCBD JI. Jendral Sudirman Kav 52-53 Jakarta 12190 Indonesia Tel : +6221 509 39 888 Fax : +6221 509 39 777

SINGAPORE

RHB Bank Berhad (Singapore branch)

90 Cecil Street #04-00 RHB Bank Building Singapore 069531 Fax: +65 6509 0470

